



21st Century Skills for 21st Century Needs

HANDBOOK OF METHODOLOGY AND TOOLS

Erasmus+: KA2 – Cooperation for innovation and the exchange of good practice – Strategic partnerships for school education

Project number: 2018-1-NO01-KA201-038888





Table of contents

Part 1 Methodology Teacher training course	page	3
Course 1 - Introduction to 21st century skills	page	6
Course 2 - Learning process and Deep Learning	page	18
Course 3 – The 21 st century skills in practice	page	27
Reading list and teaching material	page	39
Teaching material Course 1 Day 1	page	42
Teaching material Course 1 Day 2	page	57
Teaching material Course 1 Day 3	page	83
Teaching material Course 2 Day 1	page	112
Teaching material Course 2 Day 2	page	128
Teaching material Course 2 Day 3	page	180
Teaching material Course 3 Day 1	page	195
Teaching material Course 3 Day 2	page	203
Teaching material Course 3 Day 3	page	206
Part 2 Tool Kit- Case Studies	page	209
Introduction to Tool Kit – Case Studies	page	210
Case studies	page	211
More information	page	217





PART 1: METHODOLOGY - TEACHER TRAINING COURSE





The methodology

In order prepare the young people today for the challenges and realities of the 21st century, we need to address which skills and competences that are acquired and the position of soft skills in education.

In this project we developed a methodology in the form of a teacher training course.

The course will give teachers more knowledge on 21st Century skills and how this relates to existing pedagogy. In addition to the theoretical perspectives the teachers also learn new methods for teaching and are themselves part of creating pedagogical tools for teaching 21st century skills in schools today.

Soft skills and deep learning can be operationalized in different ways. The project "21st Century Skills for 21st Century Needs" have used the framework of Michael Fullan.

Six competences have a central position in this framework. These six C's are Character, Citizenship, Collaboration, Communication, Creativity and Critical thinking and problem solving. The skills are related to how you work and how you interact with other people. It means that they are non-technical skills and consequently difficult to measure. They are non the less essential skills for the 21st century.

The methodology of the course is also developed in light of the 6 C's. The outcome of the course is thus dependent on the use of the 6 C's both of the participants and the lecturers. Hence it is a dynamic process and will differ from course to course, depending on the actors in the course and the context.

The teacher training course

The teacher training course is structured into three courses. Each course have a duration of three days. In the project the three courses were held in three different countries and this opened up for different cultural contexts and frames, thus giving the international dimension to the course.

The three courses have a mixture of theoretical lectures, practical work, excursions and inputs from businesses and society. The 6 C's are particularly discussed in relation to interdisciplinarity and deep learning, because they are closely connected to this way of working.

After the first and second courses, the participants can carry out an intermission work to test the new theory and experiences. This allows for comparisons and discussions between the participants. The result of the intermission works in this project are structured and presented as a sample of case studies, which can be used as tool kits for teachers around Europe and world-wide.

An important part of the methodology in the course is the use of reflection as a method for developing new knowledge. All three courses therefore start and finish with reflection methods and all new theory is followed up by reflections in groups and in plenary sessions.





Pre-course questionnaire for participants

In order to develop and adapt the seminars to the participants of this course it is advised to perform a survey addressing the core ideas of the course and the pedagogical implementation of the 21st century skills.

- 1. With regards to your everyday teaching, describe the teaching methods and strategies you emphasize on in teaching students (in general).
- 2. Are there any areas in teaching (methods and strategies) you would like to use more or develop further?
- 3. What types of learning environments do you usually use in your everyday teaching?
- 4. The ERASMUS project is a project on the 21st Century Skills. The core skills are critical thinking and problem solving, communication, creativity, collaboration, character and citizenship.
 - a. In overall, what are your thoughts about these skills?
 - b. Are these skills something that you are aware of or emphasize on developing in your everyday teaching?
 - c. Pedagogical implementation of 21st century skills. How do you teach 21st century skills/how do you think you should teach 21st century skills/how are the 21st century skills part of current teaching?





COURSE 1

INTRODUCTION TO 21ST CENTURY SKILLS

Course 1 introduces 21st Century Skills and the 6 C's of Michael Fullan. The first course also focuses on establishing a good learning environment, so that the participants will be motivated to share thoughts and experiences, and cooperate across countries and schools.





(HOURS) 1,5 hours		
	Introduction to the course and	What
	introduction of participants	Introduction of the overall program for the whole course and the main theoretical and
		methodological framework.
		Personal introduction by each participant – background information, their main motivation
		for joining the course and their expectations of learning outcome.
		Why
		It is important to do a clarification of expectations at the beginning of the course. This will
		reduce misunderstandings during the course. Preparing the participants on the fact that the
		course will not necessarily provide clear and absolute answers and solutions, will make
		them more resilient in the learning processes.
0,5 hour	Ice-breaking activity	What
		Teams of 5-6 people.
		Marshmallow tower challenge.
		Equipment: spaghetti straws and marshmallows. The challenge is to build the tallest
		standing tower in 15 minutes.
		Plenary summary afterwards with an award to the winning team.



	Why
	Icebreaking activities break down barriers that usually exist between participants who do
	not know each other. They make it easier to communicate with one another.
	This icebreaking activity also gives the participants the opportunity to use several C's in
	working on the challenge.
Getting to know each other's local	What
community using Venn-diagram	The participants are divided into groups of 5-6.
	The groups can be the same throughout the whole course.
	Each group gets a sheet of paper with overlapping circles.
	Each circle represents a local community/country. Together they write down what is
	characteristic for their local community/country and what is overlapping with one or more
	of the other countries/local communities.
	The same task is done for school systems – what is different, what is overlapping?
	This is a working method which can be used on many different subjects and in different
	settings.
	Why
	To have a certain knowledge of differences and similarities between the countries/local
	communities and their working context as teachers is important to be able to work with
	different issues and tasks in group works later in the course.
	-



1 hour	Presentation	What
		Group presentations of diagrams in a plenary session.
		Why
		To see how the different groups have made their circles and what they consider to be
		overlapping can give new ideas and understandings. It is also interesting to see how the
		different groups have interpreted the task.
0,5 hour	Check out	What
		This is a session for summing up the day and do reflections on the participants' learning
		experiences.
		A "reflection ball" can be used to pass on the word to the next participant.
		Why
		To consolidate new knowledge and give the participants room to put the academic content
		into context
3-4 hours	Dinner: make your own dinner	What
		The participants gathered for dinner in the evening. They were divided into several groups,
		with a country mix, and given different tasks:
		Group 1 – Starter
		Group 2 – Main course
		Group 3 – Dessert
		Group 4 – Decoration of the dining room





	Group 5 – Entertainment
	To complete the tasks, the group had to use at least three of the 6 C's.
	<u>Why</u>
	This was done to make the participants get to know each other better, on a more informal
	arena. It was also an opportunity to work with the 6 C's and get to know the C's in practice
	while working on the relations with the fellow participants on the course.

TEACHER TRAINING COURSE 1 – DAY 2		
TIME ESTIMATE (HOURS)	PROGRAM	WHAT AND WHY
0,5 hour	Check in	What A short recap of the learning outcome of the previous day. Framing in today's program. Why To bring the minds back into the learning environment and to activate the participants' prior knowledge on skills.



0,5 hour	Ice-breaking activity	What
		Groups of 5-6 participants.
		Paper tower challenge.
		The teams are given the same building items – paper and cellotape. They are also
		given a Kinder egg.
		In 15 minutes, they are going to build the tallest free-standing structure that can
		support the weight of the Kinder egg.
		Why
		Icebreaking activities break down barriers that usually exist between participants who
		do not know each other. They make it easier to communicate with one another.
		This icebreaking activity also gives the participants the opportunity to use several C's
		in working on the challenge.
1,5 hours	Introduction to the 21st century skills	What
	Historic perspective of the 21 st century	This program post starts with a lecture on 21st century skills and the historic
	skills	perspective of the skills.
		Following up on these lectures is an introduction to Michael Fullan's 6 Cs as the
	Fullan's 6 Cs	theoretical framework for this course. Here the content behind each C is concretized.
		Why
		It is important to have a certain common theoretical platform as a basis before
		entering into group work.



1,5 hours	Group work: The content and	What
	operationalization of the 6Cs	Groups of 5-6 participants.
		Operationalization of the 6C through discussions. A handout with the 6 Cs is used as a
		basis for discussion.
		Cards with several other soft skills are handed out, which can be sorted under each of
		the 6 C. Six hats represents the 6 Cs. The groups will discuss which C the skill belongs
		to and put them in the relevant hat.
		This exercise can also be done using the categories "cognitive", "interpersonal" and
		"intrapersonal" before using the categories of the 6 Cs.
		Why
		Although the 6C is a word for C, which directly implies a content, it can be difficult to
		see what they can imply for the students in school. There is therefore a need to
		concretize the content behind each C. This is best done through discussions in groups
		to open up for a broader view and different perspectives.
1,5 hours	Film:	<u>What</u>
	"Most likely to succeed"	A thought-provoking documentary feature film that reveals the growing shortcomings
	https://teddintersmith.com/mltsfilm/	of conventional education methods in today's innovative world. It is a film that
		inspires, provokes and engages.



		Why
		To use a film as a provocative tool is effective for creating good reflections and
		discussions.
1,5 hours	Reflections and discussions based on the	<u>What</u>
	film "Most likely to succeed".	Groups of 5-6 participants.
		This session is about creating relevance and seeing transfer value. Here, reflection
		and discussion will be a good way to open up to see relevance and transfer value for
		each participant.
		Equipment:
		Dialogue cards/discussion cards with key words og questions.
		Why
		The film shows a number of exciting themes, and it is important to find the transfer
		value in both mindset, activities and methodology towards one's own practice/own
		country's practice.
0,5 hour	Check out	<u>What</u>
		This is a session for summing up the day and do reflections on the participants'
		learning experiences.
		A "reflection ball" can be used to pass on the word to the next participant.
		Why
		To consolidate new knowledge and give the participants room to put the academic
		content into context.



TEACHER TRAINING	TEACHER TRAINING COURSE 1 – DAY 3		
TIME ESTIMATE (HOURS)	PROGRAM	WHAT AND WHY	
0,5 hour	Check in	What	
		A short recap of the learning outcome of the previous day.	
		Framing in today's program.	
		Why	
		To bring the minds back into the learning environment and to activate the participants'	
		prior knowledge on skills.	
0,5 hour	Icebreaking activity	What	
		The one-word icebreaker game.	
		Teams of 5-6 participants.	
		Ask them a very simple question—e.g., "What one word do you associate with	
		entrepreneurship?" Give each team five minutes to come up with their answers.	
		Before finalizing their one word, teams will have rigorous discussions among themselves.	
		Then it's time to ask each team to share their answers with the rest of the group—	
		facilitating even more discussion.	



		Why
		Icebreaking activities break down barriers. They make it easier to communicate with one
		another.
		This icebreaking activity also gives the participants the opportunity to dive into a theoretical
		question in a creative way.
2 hours	Entrepreneurship: a narrow and	What
	wide concept	A lecture on entrepreneurship and the different ways of understanding the term, and how
		this can lead to different ways of practicing entrepreneurship.
	Group work: study a mathematical	Short discussions under way.
	example. Is this entrepreneurship?	The groups get to try different practical tasks with learning goals in mathematics. they are
		encouraged to see this in relation to the idea of entrepreneurship.
		Why
		The purpose of this section is to see the benefits of working with entrepreneurial learning.
		Through these examples the participants can see the many possibilities for smaller and
		larger teaching arrangements where entrepreneurship is involved.
1,5 hours	Visit from the local community:	What
	- Private company	One private company and one organization from the public sector give a lecture on their
	- Public sector	view of the skills for the future and how schools and the local community can cooperate.



		Why
		This session has a two-part purpose.
		One is to see the opportunity that lies in connecting education to the local society. This is
		something that most education systems are concerned with, to ensure that training is not
		something that happens as a laboratory experiment within the walls of the school, released
		from the local environment the school is located in.
		The second purpose is to take the temperature on if the work done in training/education
		means that those who enter working life have the right skills. There are several surveys
		today showing that while universities and colleges largely experience qualifying their
		students for working life, leaders in working life say that while most candidates have good
		academic qualifications, they lack some of the necessary skills required in today's working
		life. This session can thus function as a "wake up call" in relation to which skills the working
		life sees as important in future employees. The education system can then reflect upon
		whether this corresponds to the activities, learning journeys and skills that the education
		system stimulates.
2 hours	Intermission work:	What
	"Teaching the 6 Cs"	The groups collaborated to create interdisciplinary teaching programs that involved
		collaboration with 'one or several local institutions' and where some of the 6C were
		included. The groups were to end up with a plan for a teaching program that could be
		implemented with certain similarities in the different countries.



		Why	Ī
		The purpose of intermission work is to ensure that the learning processes are connected. It	
		provides an opportunity to try out theory and create new practice based on this. In other	
		words, to ensure that theory is translated into practice. Intermission work is a useful tool in	
		this respect.	
0,5 hour	Check out	What	1
		This is a session for summing up the day and do reflections on the participants' learning	
		experiences.	
		A "reflection ball" can be used to pass the word on between the participant.	
		<u>Why</u>	
		To consolidate new knowledge and give the participants room to put the academic content	
		into context.	



COURSE 2

LEARNING PROCESSES AND DEEP LEARNING

Course 2 gives a theoretical framework of learning processes and on deep learning. The theory is supplemented by practical examples and group sessions.





TEACHER TRAINING	TEACHER TRAINING COURSE 2 - DAY 1		
TIME ESTIMATE (HOURS)	PROGRAM	WHAT AND WHY	
0,5 hour	Check in	What	
		Framing in today's program.	
		Further "check in" is done in the "summary" section.	
		Why	
		To bring the minds back into the learning environment and to activate the participants'	
		prior knowledge on skills.	
0,5 hour	Icebreaking activity	What	
		Human rock-paper-scissors.	
		Teams of 5-6 participants.	
		Let each team come up with particular body signals for each move. Have each team	
		face off in a best-of-five series and see who wins the tournament.	
		Why	
		Icebreaking activities break down barriers that usually exist between participants who	
		do not know each other.	
		They can bring a kick start to a seminar or a working session.	



		This icebreaking activity also gives the participants the opportunity to use several C's in
		working on the challenge.
0,5 hour	Summary from the last seminar -What did we do and learn in the	What Go through the main learning points from the previous seminar. Connect these points to the intermission work done between seminar 1 and 2 and do a brief discussion on the results.
	previous seminar? - What have we done since the previous seminar? -What were the results?	Why To reactivate the learning from the previous seminar it is useful to go back and look at the learning points. It is also a way to raise awareness on how the previous learning has been tried out through the intermission work and how this has created new knowledge in the participants.
1,5 hours	Group work on the intermission work	What
		The intermission groups first get to exchange experiences from their testing of the teaching plan. Then they get to discuss their experiences in light of the six Cs. The groups prepare a common presentation of their experiences and learning. The presentation should focus on the 6 Cs.
		Why To have a joint discussion and reflection in the groups on how the teaching program worked in the different countries, and how it affected the learning of soft skills, can create new knowledge and new learning. This is an important part of the learning process in this project.



1,5 hours	Presentation of intermission work	What
		A 10-minute presentation by each group. After each presentation there is a 5-minute
		session for questions and reflections from the other groups.
		Why
		This session is to get feedback and reflections from the other groups and to get new
		ideas and inspiration from listening to the others.
1,5 hours	What have we learned about working	What
	with the 6C?	A plenary discussion on the presentations and experiences from the intermission work.
		The focus of the discussion is on the 6 Cs.
		Why
		This session helps to concretize and establish the competence of the 6C further. It can
		also contribute to deeper reflections which will take the participants further on their
		learning journey.
0,5 hour	Check out	What
		This is a session for summing up the day and do reflections on the participants' learning
		experiences.
		A "reflection ball" can be used to pass the word on between the participant.
		Why
		To consolidate new knowledge and give the participants room to put the academic
		content into context.





TIDAL CCTIDANTE	DDOCDANA	DEAD MODE
TIME ESTIMATE	PROGRAM	READ MORE
(HOURS)	Character .	NATION AND ADDRESS OF THE PARTY
0,5 hour	Check in	What
		A short recap of the learning outcome of the previous day.
		Framing in today's program.
		Why
		To bring the minds back into the learning environment and to activate the
		participants' prior knowledge on skills.
3 hours	How do we know that students learn?	What
		This is a lecture, with group work included, to highlight research and theories
		about what can benefit students' learning.
		The different themes are linked to different parts of the film shown in seminar 1
		(Most likely to succeed). The film thus forms a common foundation in the
		discussions so new ideas and tools that can be used in teaching.
		Why
		Link different parts of the course by watching films and previous activities in
		connection with theory and research.



2,5 hours	Visit from/to the local community	<u>What</u>
		This session can include both a visit from the local community and a field trip to
	Cooperation between schools and local	a business or organisation in the local community.
	society.	Both alternatives must be practical examples on how schools and actors within
		the local community cooperates.
		<u>Why</u>
		The purpose of this session is to see the opportunities that lie in connecting
		education to the local community.
1 hour	The 6 Cs in the cooperation between	What
	schools and local society.	A 15-minute discussion in the groups on how the 6 Cs could be used in the
		examples from the previous session – how were the different Cs relevant in each
		of the examples.
		This is then discussed in a plenary session (45 minutes).
		<u>Why</u>
		This session helps operationalize and establish further awareness and expertise
		on the 6Cs. To reflect upon theory through a practical example creates new and
		deeper learning.
0,5 hour	Check out	What
		This is a session for summing up the day and do reflections on the participants'
		learning experiences.
		A "reflection ball" can be used to pass the word on between the participant.





	Why
	To consolidate new knowledge and give the participants room to put the
	academic content into context.

TEACHER TRAINING COURSE 2 – DAY 3		
TIME ESTIMATE (HOURS)	PROGRAM	WHAT AND WHY
0,5 hour	Check in	What A short recap of the learning outcome of the previous day. Framing in today's program. Why To bring the minds back into the learning environment and to activate the participants' prior knowledge on skills.
0,5 hour	Icebreaking activities	What Whodunit Groups of 5-6 participants. Each person writes down something interesting they've done on a note card (e.g., skydiving, have lived in 10 different states, drank a gallon of milk in five minutes—the sillier the better).



		Put the note cards into a hat, give it a nice shake, and have each person draw a note card they
		will then read aloud.
		The reader must then try to guess "whodunit" and why they came to that conclusion.
		Why Icebreaking activities can bring a kick start to a seminar or a working session, giving the next session ine the program even more positive energy.
		This icebreaking activity also gives the participants the opportunity to use several C's in
		working on the challenge.
3 hours	Defining and Understanding	What
	"Deep Learning".	A lecture on "Deep Learning" and how to implement the skills and deep learning in disciplines
		using the local community.
		The lecture is followed by a group work assignment.
		Why
		The purpose of this session is to gain more knowledge on "deep learning" see this in relation to
		interdisciplinarity and the 6C, thus making theory either applicable or effective for the field of
		practice.
3 hours	Intermission work	What
		Groups of 5-6.
		The groups get one C each. They start by discussing the C, and how they can work with this in
		school. Then they discuss teaching programs that can promote the development of this C.



		Why The intermission work allows the participants to operationalize and establish expanded competence within a certain C. The working method can hopefully contribute to the participants seizing the opportunity to work in the same way with another C later. The intermission work provides an opportunity to try out the new theory presented in seminar 2 and create new practice based on this.
0,5 hour	Check out	What This is a session for summing up the day and do reflections on the participants' learning experiences. A "reflection ball" can be used to pass the word on between the participant. Why To consolidate new knowledge and give the participants room to put the academic content into context.





COURSE 3

THE 21ST CENTURY SKILLS IN PRACTICE

Course 3 converts theory into practice and makes the participants reflect on the practice in light of the theoretical framework of the two first courses. This last course also makes the participants plan for their future work with 21st century skills and how to be changemakers in their own teaching institutions.





TIME ESTIMATE	PROGRAM	WHAT AND WHY
(HOURS) 0,5 hour	Check in	<u>What</u>
		A short recap of the learning outcome of the previous seminars.
		Framing in today's program in that context.
		Why
		To bring the minds back into the learning environment and to activate the participants' prior
		knowledge on skills.
0,5 hour	Icebreaking activity	What
		Group of 5-6 participants.
		Charades
		Charades is all about acting. The goal is to describe an object, movie, book, or a person using
		just your acting skills.
		Have one person to pick the word. That person will then pick one individual from the group and
		whisper the word in their ear (or write it down on a piece of paper).
		That individual will then have to act out/do something that would hint at the word, as others
		attempt to guess the correct answer. Take turns and start over again when everyone has acted
		out a word once.



		Why
		Icebreaking activities break can bring a kick start to a seminar or a working session and break
		the ice. This can be useful when the participants have not seen each other for several months.
		It is also an opportunity to use several C's in working on the challenge.
2 hours	Presentations of intermission work	What
		The intermission groups first get to exchange experiences from their testing of the teaching
		plan. The groups prepare a common presentation of their experiences and learning with their
		given C.
		Why
		To have a joint discussion and reflection in the groups on how the teaching program worked in
		the different countries can create new knowledge and new learning. This is an important part
		of the learning process in this project.
1 hour	Discussion of intermission work	What
	and 6Cs	A plenary discussion on the presentations and experiences from the intermission work.
		The focus of the discussion is on the 6 Cs.
		<u>Why</u>
		This session helps to concretize and establish the competence of the 6C further. It can also
		contribute to deeper reflections which will take the participants further on their learning
		journey.



1 hour	"Talk show"	<u>What</u>
	Business leader, public sector	A "talk show" with 3 participants in the panel:
	leader and a teacher/principle	A business leader, a leader for an organization in the public sector and a teacher with
		experience in working with entrepreneurship.
		<u>Why</u>
		The purpose of this session is to have the working life's perspectives on skills for the future and
		whether those who enter working life today have the skills needed.
1 hour	Reflection and questions	What
		Plenary session where the participants can ask questions to the "talk show" panel or do
		reflections based on the cases discussed during the "talk show".
		<u>Why</u>
		The purpose is to allow for the teachers to engage in the discussion with the knowledge and
		experience they have gained so far in the seminars, thus potentially creating new knowledge. It
		is interesting to explore if the views and mind sets have changed from the first seminar to the
		last.
0,5 hour	Check out	<u>What</u>
		This is a session for summing up the day and do reflections on the participants' learning
		experiences. A "reflection ball" can be used to pass the word on between the participant.
		Why
		To consolidate new knowledge and give the participants room to put the academic content
		into context.





TEACHER TRAINING COURSE 3 – DAY 2		
TIME ESTIMATE (HOURS)	PROGRAM	WHAT AND WHY
0,5 hour	Check in	What
		A short recap of the learning outcome of the previous day.
		Framing in today's program.
		Why
		To bring the minds back into the learning environment and to activate the participants' prior
		knowledge on skills.
0,5	Icebreaking activity	What
		Group of 5-6 participants.
		Elephant, Giraffe and Palm Tree.
		Form a circle with one person in the middle. The middle person points to an individual and the
		person pointed to along with the persons on each side will have to form what was called out.
		The three choices are Elephant, Giraffe and Palm Tree
		Elephant – the middle person (one pointed to) will form an elephant trunk by putting arms
		straight in front with arms crossed at the wrists. Persons on each side will form the ears of the
		elephant by facing forward but bending towards the middle person, cupping around their
		mouth with their hands as if whispering to the middle person.



		Giraffe – person pointed to raises arms over head, arms extended, and fingers closed
		pointing forward. While bending over, side people grab the middle one's waist.
		Palm Tree – the person pointed to raises arms above their head in a "Y" formation, fingers
		open. Side people do the same but lean toward the outside, away from the middle person.
		The object of the game is to try to keep changing the formations required. This game is to be
		played quickly. As soon as an object is formed, the person in the middle of the circle must point
		to someone else.
		Why
		Icebreaking activities break can bring a kick start to a seminar or a working session and break
		the ice. This can be useful when the participants have not seen each other for several months.
		It is also an opportunity to use several C's in working on the challenge.
1,5 hours	Youth Business	What
		A presentation from one or more youth businesses.
		In Youth Business, students in upper secondary education gain experience in establishing,
		running and winding up their own youth businesses through one school year. Youth business is
		run within the school and in collaboration with the teacher.
		By working with Youth Business, the students build skills that are in demand by the working
		life. They develop competencies such as creativity, taking initiative, taking responsibility,
		collaborating, solving problems and translating ideas into action (implementation ability).
		In this session the students present their company and their experiences throughout the
		learning process.



	Why
	This session is to show the participants a practical example of one way to work with skills and
	to allow for the voice of the students and their view on working with skills in their education.
Visit from/to the local	What
community	This session can include both a visit from the local community and a field trip to a business or
	organisation in the local community.
Cooperation between schools	Both alternatives must be practical examples on how schools and actors within the local
and local society.	community cooperates.
	Why
	The purpose of this session is to see the opportunities that lie in connecting education to the
	local community.
Dialogue cards – 6 Cs	<u>What</u>
	The groups are dealt two sets of cards.
	Each set of cards contains six cards, one card for each of the 6C. The groups will discuss and
	agree to put the 6Cs in order. They should create an order in which they rank the 6C from most
	important to least important, and an order in which they rank the 6C from easiest to
	implement in teaching to most difficult to implement.
	Cooperation between schools and local society.



		Why Operationalize and establish an expanded competence of the 6C, and how it can be worked with them in school.
0,5 hour	Check out	What This is a session for summing up the day and do reflections on the participants' learning experiences. A "reflection ball" can be used to pass the word on between the participant. Why To consolidate new knowledge and give the participants room to put the academic content into context.

TIME ESTIMATE (HOURS)	PROGRAM	WHAT AND WHY
0,5 hour	Check in	What
		A short recap of the learning outcome of the previous day.
		Framing in today's program.



		Why
		To bring the minds back into the learning environment and to activate the participants' prior
		knowledge on skills.
0,5 hour	Icebreaking activities	<u>What</u>
		Portrait gallery.
		This ice breaker activity is a fun one that requires some creativity. The outcome is very visual
		and colourful, the images can be put up in the conference room.
		Step 1:
		Split the group into two equal halves, called group A and group B. Group A forms an inner circle
		facing outward; group B forms an outer circle facing inward. Each person in group A should be
		facing one person in group B.
		Step 2:
		Members of Group A, the inner circle, are the subjects of the portraits. Group B are the artists.
		Explain that group B will be the portrait artists for group A. Every member of group B should
		have paper and marker in hand and begin by writing the name of their subject at the top of the
		paper.
		There should be many different colours of markers and they should be as thick as possible.
		Step 3:
		When the activity begins, the artists in group B begin drawing the subjects in Group A. They do
		so in 10-15 second intervals. After each interval, the leader calls "Rotate!" and the artists
		rotate one step to the left while handing their paper to the person to their right. Thus, each



		artist is standing in front of a new subject with that subject's portrait in his/her hands. When
		they rotate, the artists must keep their markers.
		Step 4:
		Rotate at 10-15 second intervals until the artists in Group B have rotated all the way around. By
		this point, each portrait should quite developed (and quite messy). When the artists arrive back
		at their original subject, the rotation ends, and they may hand back the portrait to that person.
		Step 5:
		Switch the groups and repeat. The artists become the subjects and vice versa.
		With an uneven number of participants, a facilitator must step in as an "extra".
		Why
		Icebreaking activities can bring a kick start to a seminar or a working session. This particular
		activity can be a nice icebreaker for the last seminar, leaving a memorable visual result.
2 hours	Working with socio-scientific	What
	questions	The groups are presented with one or two cases/dialogue tasks where it is difficult to agree on
		a solution or a correct answer.
		Examples of such dialogue tasks are stories where all actors make choices that can be criticized,
		but where at the same time it is difficult to appoint someone who is responsible. In such tasks,
		the group can rank guilt and innocence.
		Real socio-scientific issues can also be discussed, such as the predator debate. For example, the
		groups can discuss predator protection versus exploitation of natural pastures, or they can rank
		from most important to least important who has the most right to stay in the forest and



		mountains. They are also given a series of cards with pictures of predators, grazing animals and
		humans.
		<u>Why</u>
		The purpose of this session is to show examples on how to work with questions without a
		single answer. Hopefully the participants see the opportunities to create such dialogue
		assignments for students.
3 hours	Bringing new knowledge into	What
	the future	A session of individual and group work x 3, and a plenary session.
		Using the digital tool Menti, the following question is put up on the screen – "Within your
		school system – what are your possibilities and options as a teacher to have more focus on the
		soft skills?".
		5-minute individual work on the question and 15 minutes group discussion. The same is done
		for a second question – "Within your school system – what are your possibilities and options as
		a teacher to involve local businesses and society even more in your teaching?". 5-minute
		individual work and 15 minutes group work.
		The third question is "If you could set the framework of tomorrow's education system – what
		would be your focus areas?" For the third question the groups are asked to illustrate or
		dramatize their conclusions. 5-minute individual work and 15 minutes group discussion.
		15 minutes to plan presentation and 30 minutes for plenary presentations.
		Using Menti the groups can add their discussion points onto the platform and the results are
		shown on the screen.



		Following the group work is a 40-minute plenary discussion and reflection based on the group work – with the Menti results up on the screen. The last 20 minutes the participants individually answer one question in Menti - "What is the first change you will make when you come home?" and then discuss the results in a plenary
		why
		The purpose of this session is to get the participants to reflect on their learning process and
		what they will take with them from this course. It is also to make them think ahead on how to take their learning back to their workplace.
0,5 hour	Summary of the seminars	What Summing up the learning journey from the first seminar to the last. Linking this to the comments made by the teachers in the previous session, on how they plan to take this further in their own teaching institution.
		Why To encourage the participant to continue their work and develop their teaching of skills further.





READING LIST AND TEACHING MATERIAL

In this section the teaching material for the teacher training course is presented. The teaching material is structured by course number and day.





Reading list

Books and articles:

Askew, M. (2000). It ain't (just) what you do: effective teaching? In I. Thompson (Ed.), Issues in teaching numeracy in primary schools: Open University Press.

Beames, S., Higgins, P., & Nicol, R. (2011). Learning outside the Classroom: Theory and Guidelines for Practice: Routledge, Taylor & Francis Group.

Beames, S., & Ross, H. (2010). Journeys outside the Classroom. Journal of Adventure Education and Outdoor Learning, 10(2), 95-109.

Belenky, D. M., & Schalk, L. (2014). The Effects of Idealized and Grounded Materials on Learning, Transfer, and Interest: An Organizing Framework for Categorizing External Knowledge Representations. Educational Psychology Review, 26(1), 27-50. doi:10.1007/s10648-014-9251-9

Dewey, J. (1966). Democracy and education. New York: The Macmillan Company / The Free Press.

Dewey, J., & Dewey, E. (1915). Schools of tomorrow. London: Dent & Sons.

Fiskum, T. A. (2015). Outdoor education as an alternative and complementary pedagogy: acknowledging the nature of children. (2015:26), Norwegian University of Science and Technology, Faculty of Social Sciences and Technology Management, Department of Social Work and Health Science, Trondheim.

Fiskum, T. A., & Jacobsen, K. (2012). Outdoor education gives fewer demands for action regulation and an increased variability of affordances. Journal of Adventure Education & Outdoor Learning, 1-24. doi:10.1080/14729679.2012.702532

Fullan, M., Quinn, J. & McEachen, J. (2018). Deep Learning: Engage the World Change the World. California: Corwin, a SAGE Publications Inc.

Fyfe, E. R., McNeil, N. M., Son, J. Y., & Goldstone, R. L. (2014). Concreteness Fading in Mathematics and Science Instruction: aSystematic Review. Educational Psychology Review, 26(1), 9-25. doi:10.1007/s10648-014-9249-3

Glassco S., Fosnot V. T., The Architects' Project, 2014, ISBN: 1484025393

National Research Council (2012). Education for Life and Work: Developing Transferable Knowledge and Skills in the 21st Century. Washington, DC: The National Academies Press. https://doi.org/10.17226/13398.





Orion, N., & Hofstein, A. (1994). Factors That Influence Learning during a Scientific Field Trip in a Natural Environment. *Journal of Research in Science Teaching, 31*(10), 1097-1119. Vosniadou, S. (2001). How Children Learn. Educational Practices Series--7. Brussels: International academy of education.

Vogel, S., Herron, C., Cole, S. P., & York, H. (2011). Effectiveness of a Guided Inductive versus a Deductive Approach on the Learning of Grammar in the Intermediate-Level College French Classroom. Foreign Language Annals, 44(2), 353-380.



TEACHING MATERIAL COURSE 1 DAY 1

- Lecture slides day 1
- The 6 C's of Michael Fullan





Course 1 – Day 1

Getting to know each other

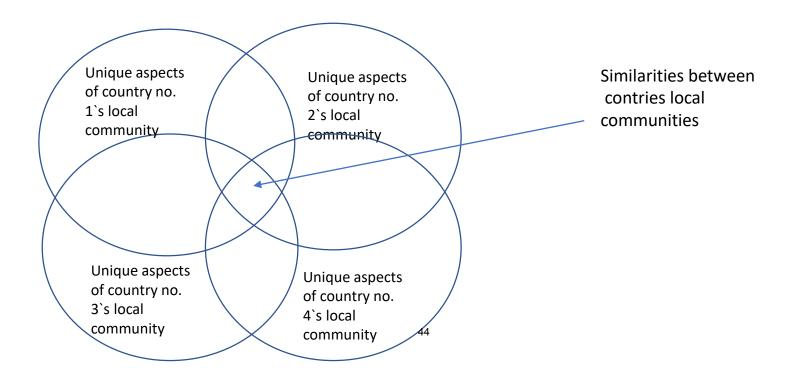






1. Group work assignment

- Contrasting localities- differences and similarities in your local communities
- Work in groups
- Using a Venn-diagram, write down your differences and similarities in your respective local communities.
- Compare your differences and similarities in your respective local communities.

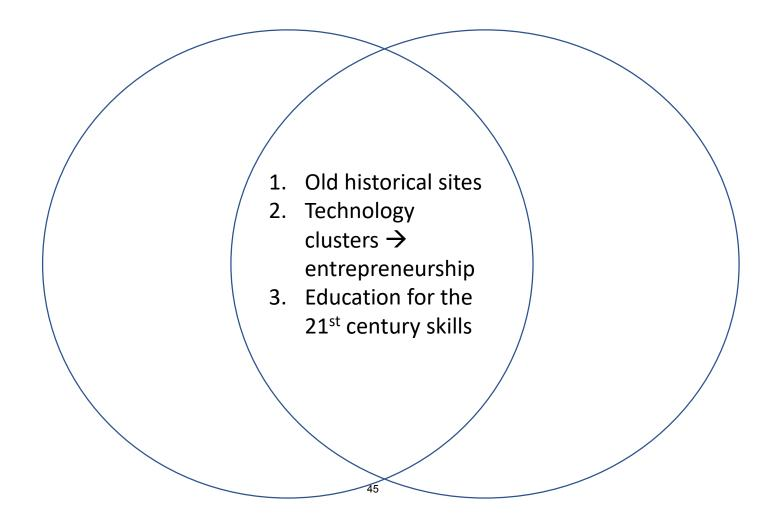








Comparing contrasting localities: Verdal vs.Cambridge









Stiklestad A National Memorial

Old medieval stone church completed in 1180

The church was built at the site of the Battle of Stiklestad. The church building is assumed to have been erected on the exact spot where St. Olaf was killed during that battle

The site is accordingly associated with the introduction of Christianity in Norway

Much cultural activity related to the history → Nord university has a study for Theater and Acting in Verdal









Stiklestadir

A copy of a Viking Longhouse

Nearby is also a copy of a medivial farm and guest house

The buildings have many functions: Exhibition, teaching and different arrangements

The buildings are important parts of Stiklestad Nasjonale Kultursenter, a national museum. Almost all school classes in the region visit this museum. It has a large variety of teaching activities that combine history and practical subjects









Gamme - gåetie: A traditional South Sami house (turf hut)

Nord University has a particular responsibility for education in South Sami language and culture

Sami culture has got a prominent position in the national curriculum

This house was newly opened on our campus

It will be a valuable teaching resource

There is an increasing interest for outdoor tourism in North Scandinavia









An important agricultural district












Kværner Verdal

Kværner Verdal is a construction yard for large steel constructions and substructures for offshore oil platforms.

It is the most important company in Verdal with more than 700 workers

Many support companies are located nearby → a **cluster** of firms in technology and knowledge economy

Altogether 240 firms are located in the cluster called Verdal Næringspark









Newton Verdal

- It is a part of MNRT a centre for technology and science in the Mid-Norway region
- The Newton concept is developed by the foundation FIRST Scandinavia, together with teachers, academic institutions and industry partners
- Kværner Verdal and Verdal municipality are central partners
- A Newton room is a state-of-the art science room where students can do hands-on experiments and practical activities







Extractive industries in Verdal

Limestone quarris → export of chalk Non-renewable resource



Timber at InnTre sawmill
Renewable resource → biogas









Winter sport in nearby Åre, Sweden

- Winter sport is popular in Scandinavia
- An increasing interest for winter activities among Europeans
- However: They are threatened by global climate change



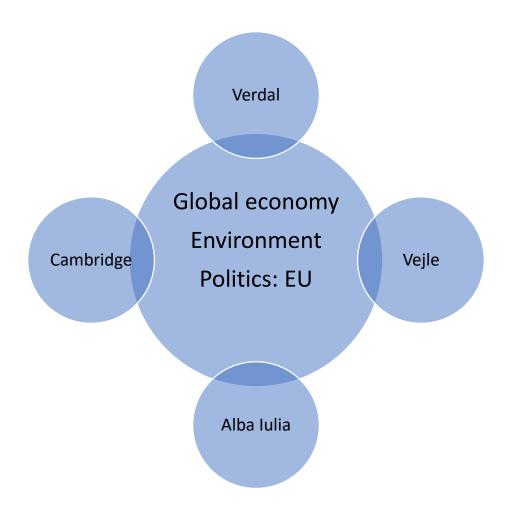






Connections in an interdependent world

- Which connections are there between our four places?
- Commercial connections
- Cooperations
- Some common challenges:
 - "Survival" in a competitive global economy
 - Global climate change → More sustainable development
 - Education for 21st century skills



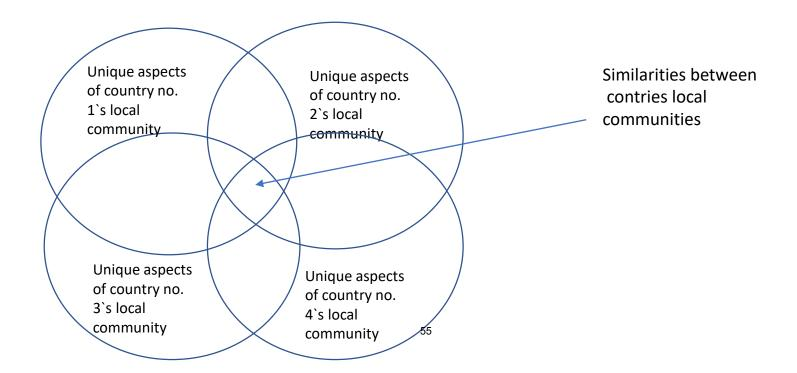






1. Group work assignment

- Contrasting localities- differences and similarities in your local communities
- Work in groups (group compositions given by Young Enterprise Mid-Norway and Form the Future).
- Using a Venn-diagram, write down your differences and similarities in your respective local communities.
- Compare your differences and similarities in your respective local communities.







The 6 global competencies

Some examples based on Michael Fullan*:

Character:

- Learning to learn, and ability to regulate your own process of learning
- Ability to say 'no', and claim your own values
- Work goal-directed
- Endurance
- Resistant, endurance
- Self-regulated in work and social behaviour

Citizenship:

- Thinking as global citizens
- To explore global problem (using deep understanding and different values and worldviews)
- Genuine interests and abilities to solve complex real world problems which affects sustainability
- Empathy and ability to care for others

Collaboration:

- To cooperate in teams
- Interpersonal abilities and team-related abilities
- Social, emotional and intercultural abilities
- To learn from others and contribute to other people's learning

Communication:

- · Ability to communicate in a purposeful way using a variability of methods
- Ability to communicate with digital tools
- Ability to adapt the communication to different groups
- Ability to reflect upon and impose better communication

Creativity

- To have an "entrepreneurship" within the possibilities you are given
- To make relevant and exploring questions
- To consider and follow-up new ideas and solutions
- Ability to do something with your ideas

Critical thinking

- Ability to evaluate information and arguments
- Ability to see connections and patterns
- Ability to solve problems
- Ability to make meaningful knowledge
- Ability to explore, reflect upon and follow up ideas in real life
- * Fullan, M., Quinn, J. & McEachen, J. (2018). Deep Learning: Engage the World Change the World. California: Corwin, a SAGE Publications Inc.
- * https://www.michaelfullan.ca/wp-content/uploads/2014/09/Education-Plus-A-Whitepaper-July-2014-1.pdf





TEACHING MATERIAL COURSE 1 DAY 2

- Lecture slides day 2
 - Skills cards
 - Venn diagram





Course 1 – Day 2

Getting to know the 6 Cs







Why 21st Century skills?







Picture: mybroadband.co.za

How do you think the world will look like in 30 years time?







Why 21st century skills?

• The world is facing unpredictable economic, social and environmental challenges.

How to prepare students for a world that doesn't yet exist?

• Education should prepare students for the demand of the society, different roles as adults such as citizens, employees, managers, parents, volunteers and entrepreneurs.







Economic challenges

Social challenges





«The schools of tomorrow has to take a new direction»

Someone once said schools systems need to be:

- more connected to student activity, for example more use of our senses
- more concrete
- see the education as a whole (practical and theoretical tasks are related)
- less abstract and book-based knowledge
- the children and youngsters should be less divided from the adults life and work than today

When and who do you think stated this claims?





«The schools of tomorrow has to take a new direction»



Someone once said schools systems need to be:

- more connected to student activity, for example more use of our senses
- more concrete
- see the education as a whole (practical and theoretical tasks are related)
- less abstract and book-based knowledge
- the children and youngsters should be less divided from the adults life and work than today

When and who do you think stated this claims?

This was stated in the book «Schools of tomorrow» by the pedagogic Dewey and is daughter Evelyn more than 100 years ago (Dewey and Dewey, 1915, Dewey, 1966)







Historic thinking on 21st century skills

Before

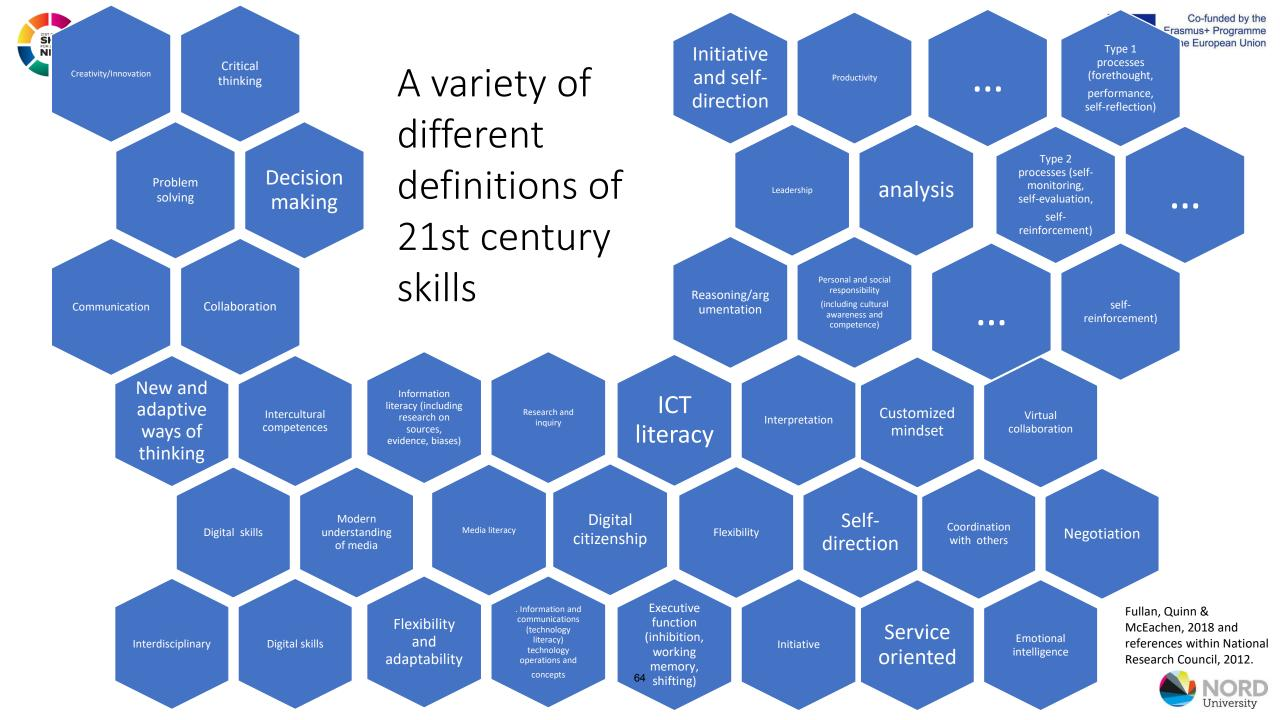
John and Evelyn Dewey (1915); «Schools of tomorrow»

Today:

- traditional schools are not experienced as engaging
- traditional schools are experienced as less relevant and the role of education is less certain
- students feel hopelessness, difficulty finding direction and one's role in the world and anxiety for an unpredictable future (Fullan, Quinn & McEachen, 2018)

Do we still have the same understanding of the education 100 years after Dewey?







Three broad domains of skills

Cognitive

-Reasoning and memory

Intrapersonal

- Capacity to manage once's behaviour and emotions to achieve one's goals (including learning goals)

Interpersonal

- Expressing ideas, and interpreting and responding to messages from others







3. Group work assignment

- Placing skills into the three domains
 - Work in groups
 - Using the three hats and the different skills given; discuss the skills and place them in the appropriate «hats of domain»
 - Discuss: Is it easy or difficult? Overlap between skills? Skills that are difficult to interpret the meaning of?









Character



Citizenship



Collaboration





Communication



Creativity



Critical thinking







4. Group work assignment

- Placing skills into the 6 Cs
- Work in groups
- Using six hats and the different skills given; discuss the skills and place the cards in the appropriate «hats of 6 Cs»
- Discuss: Is it easy or difficult? Overlap between skills? Skills that are difficult to interpret the meaning of?









Developing transferable knowledge and skills in the 21st century

Two views of 21st century skills:

1. Skills as general skills

- applied to a range of different tasks in various academic, civic, workplace, or family contexts.
- 2. Skills as dimensions of expertise specific to- and intertwined with- knowledge within a particular domain of content and performance
 - skills and knowledge are intertwined therefore use the concept competencies rather than skills.

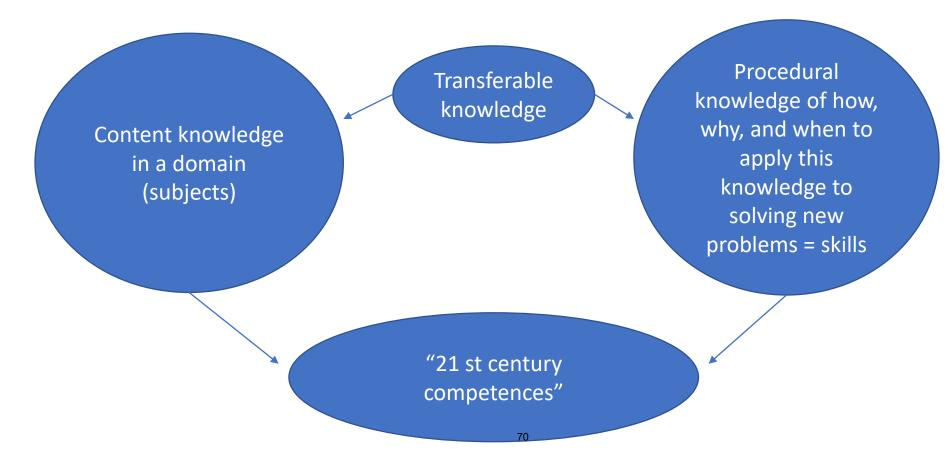
References within National Research Council (2012).







- "Deeper learning": The process through which an individual becomes capable of taking what was learned in one situation and applying it to new situations → transfer
- Product of deeper learning: transferable knowledge









Skills cards for group work

Creativity	Critical thinking
Innovation	Problem solving
Communication	Decision making





Collaboration	Information literacy (including research on sources, evidence, biases)
Media literacy	Digital citizenship
Flexibility	ICT literacy





Executive function (inhibition, working memory, shifting)

Selfreinforcement

Type 2 processes (self-monitoring, self-evaluation, self-reinforcement)

Type 1 processes (forethought, performance, self-reflection)





Information and communications (technology literacy) technology operations and concepts	Flexibility and adaptibility
Self-direction	Personal and social responsibility
	(including cultural awarness and
	compentence)





Productivity	Research and inquiry
Analysis	Initiative and self-direction
Leadership	Reasoning/ argumentation





Character	Citizenship
Dissemination of opinion	Social intelligence
Cognitive	Intrapersonal





Interpersonal

New and		
adaptive ways	of	
thinking		

Intercultural competences

Digital skills

Modern understanding of media





Interdisciplinary	Customized mindset
Handling of cognitive "load"	Virtual collaboration
Complex problem solving	Coordination with others





HR management	Negotiation
Quality control	Service oriented
Judgement and quorum	Active listening





Emotional intelligence

Cognitive flexibility



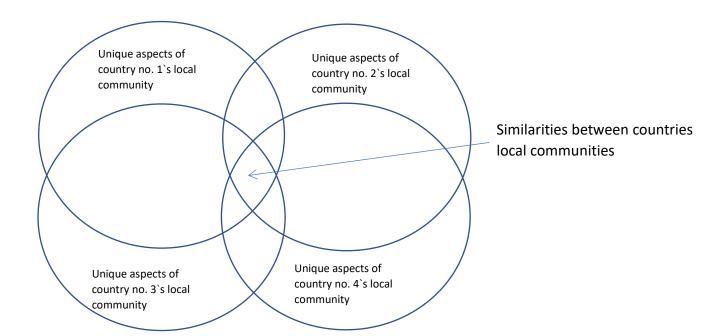




Group work assignment example

Contrasting localities - differences and similarities in your local communities using Venn-diagrams

- Using a Venn-diagram, write down the differences and similarities in your respective local communities.
- Compare the differences and similarities in your respective local communities.

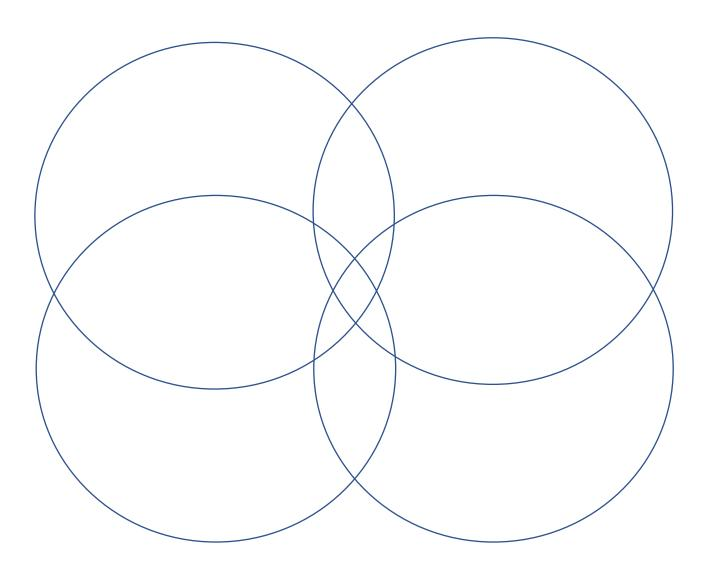






Venn-diagrams

Edit the number of circles depending on the number of aspects compared.







TEACHING MATERIAL COURSE 1 DAY 3

- Lecture slides day 3
- Mathematical example
 - Intermission work 1



Course 1 — Day 3

Entrepreneurship







Entrepreneurship - narrow and broad concept

Entrepreneurship as doing enterprise

 In school and educational politics entrepreneurship is commonly associated with starting and running student enterprises

Pedagogical entrepreneurship

 A broader interpretation of entrepreneurship includes many skills related to exploration and innovation.







Innovations through science or practical work?











STI – Science, Technology, Innovation

- Innovation is mainly a result of systematic research in science using high technology
- It is regarded as the main way of doing innovation in modern western societies
- It has a particular strong position in the liberal market economies in the Anglo-American world
- It is also the main approach in the innovation policy of the Norwegian government
- This way of doing innovation is especially prominent in south-east Norway. Oslo Cancer Cluster is a good example











DUI - Doing, Using, Interacting

- Along the coast of Norway we find some very innovative regions
- They have long traditions with industry related to shipbuilding, machinery and furniture
- The innovations in these industries have been developed through practical work – "a try and fail strategy"
- The fishing boats of north Norway are excellent examples of incremental innovations through generations.









CCI – Combined and Complex Mode of Innovation

- In a high technology world it has gradually been difficult to rely solely on practical innovations
- In maritime industries you have to do systematic research and development in order to succeed
- Norsafe a producer a lifeboats is a good example
- It seems that this CCI approach has strong positions in more coordinated market economies like Germany and Scandinavia









5. Group work assignment

- Is this narrow or broad concept of entrepreneurship?
- Work in groups
- Discuss the given example from mathematics: Could this be interpreted in the narrow or broad concept of entrepreneurship? What skills do you need in entrepreneurship?












































To build a foundation for a house





















Way of working:

- 1.Into context
- 2.Workshop
- 3. Prepare presentations
- 4. Math Congress
- 5.Mini lessons











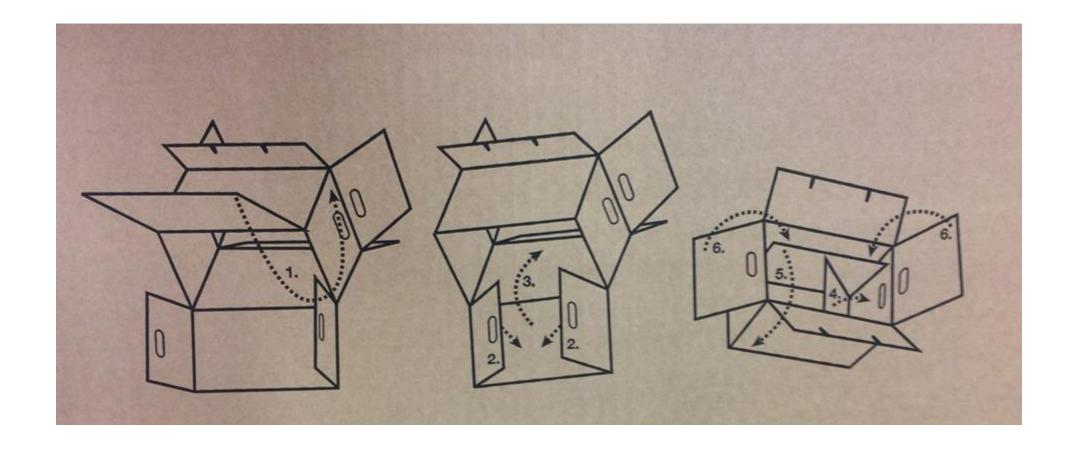






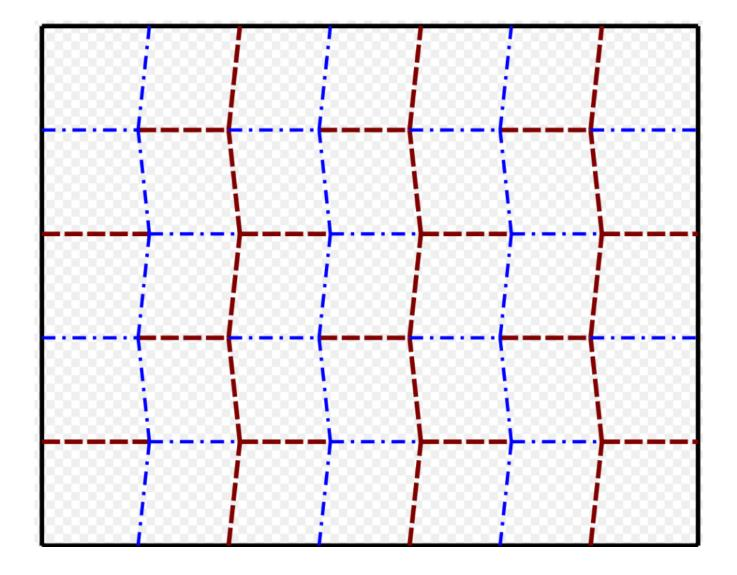


To fold a box









https://no.wikipedia.org/wiki/Miurabretting#/media/Fil:Miura-ori.gif

















For more than 1300 years Masu boxes has been a part of Japanese culture. Traditionaly made of wood with a quadratic bottom. Used for meassuring of rice.

We are going for a paper version. The resulting form is half a cube

Starting point: A square paper.










Co-funded by the Erasmus+ Programme of the European Union

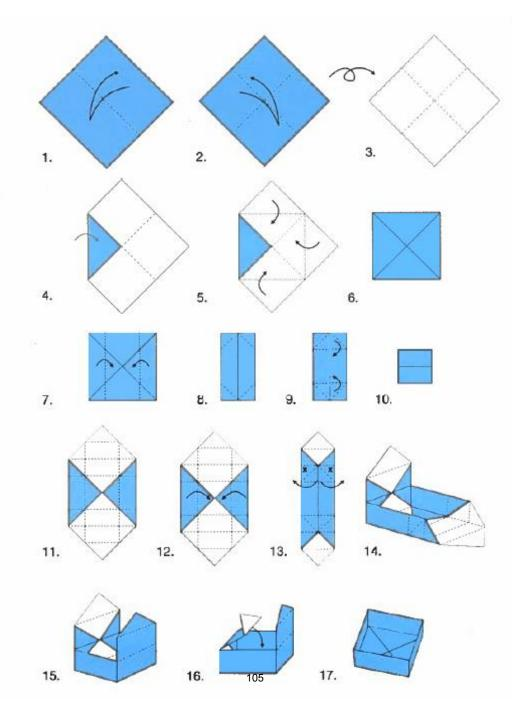
Masu box



















2. Group work assignment

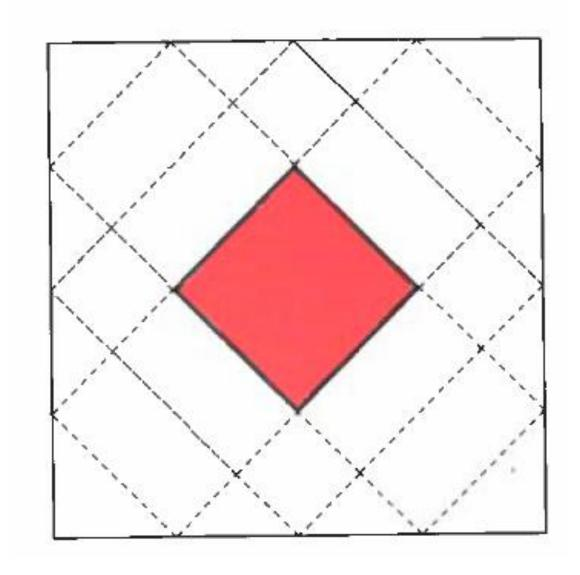
Challenges:

- 1. What is the volume of the small box (20x20 cm)?
- 2. What is the volume of the big box (30x30cm)?
- 3. How large is the bigger one compared to the smaller one?
- 4. How do the length of the sides of the square paper relate to the volume of the box? Study the figure showing the unfolded paper showing the bottom in red.
- of 0.5 liters? 106

5. Can you plan for making a box with a volume















The landscape of learning: area and volume on the horizon showing landmark strategies (rectangles), big ideas (ovals), and models (triangles).

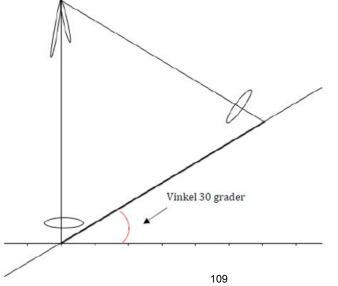




Avalanche













Is this a narrow or broad concept of entrepreneurship?

- Work in groups
- Discuss the example from mathematics below. Could this be interpreted in the narrow or broad concept of entrepreneurship? What skills do you need in entrepreneurship?


Design and volume


You have a sheet og paper or plastic. The sides are a and b (cm), a≠b.

You could make 2 different cylinders using the two sheets to make the side surface of the cylinders.

Is the volume of the two cylinders the same?

Calculate and explain.









Intermission work 1 – between course 1 and 2

Criteria

- Define the curriculum goals covered in various subjects (interdisciplinary)
- Teaching must include one or several local institutions or be interdisciplinary
- Describe the learning arena and the context
- ➤ Which of the 6 C's are in focus during the teaching?
- The teaching must be tested in a class

Assignment

- Test the common teaching method in every country represented in the group.
- Write a description of the teaching method and a one-page reflection on your experiences and the implementation process
- In the beginning of the next seminar you will be asked to compare these reflections into a Venn-diagram
- ➤ Based on the Venn-diagram the groups should make a 15-minute presentation, including:
 - Overview of the teaching tested (based on the criteria)
 - Experiences from testing the teaching
 - The reflections
- ➤ Each group presentation should end with a question, a problem or a challenge which will be discussed in a plenary session





TEACHING MATERIAL COURSE 2 DAY 1

- Lecture slides day 1
- Group presentation intermission work



Course 2 — Day 1

Intermission work – sharing knowledge





What did we do the last time?



- Compared (Venn-diagram) local communities and school systems
- Group work on 21st Century skills (hats)
- Entrepreneurship (narrow and wide concepts)
- Visit from local enterprises

What have we done since?

- All groups have implemented teaching resources to develop 21st Century skills
- All groups have given an extensive description of the teaching resource and implementation of the intermission work
- It seems that the groups succeeded in implementing 21st Century skills in the intermission work
- In general: environmental topics related to sustainability

What were the results?

• Use the 21st Century skill **critical thinking**: what problems did you encounter in your implementation (if any)? Did you use any new practices as part of your teaching resource? Did your teaching resource lead to positive development of the intended skills for all students?

→ background for the reflective questions

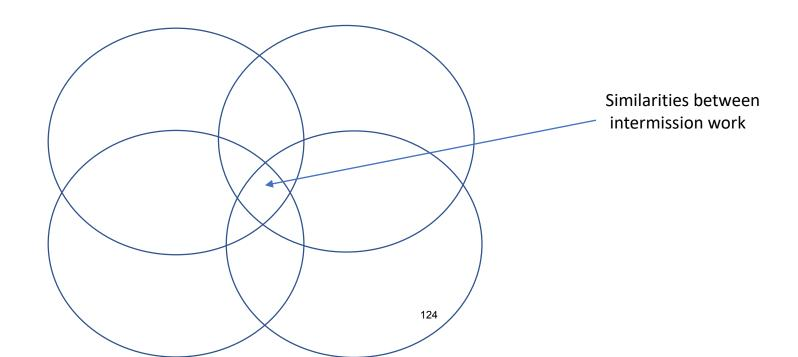






1. Group work assignment

- Contrasting localities- differences and similarities in your local communities
- Work in groups
- Using a Venn-diagram, discuss and write down similarities and differences in implementation of your intermission work. Focus on practical implementation and the 6 C's.









Reflective questions for presentation of the intermission work

- Which similarities and differences in experiences in implementation of the intermission work did you find across countries/schools?
- What did you bring specific from the first seminar into your teaching resource?
- What do you think you have changed in your teaching practice and what is new concepts in old practices?
- Was something perceived as new experiences for the students? Experiences of novelty space linked to the teaching resource?

When discussing and considering the teaching resource the concept below can be used.

Was the teaching resource:

- Interdisciplinary or multidisciplinary
- Inductive or deductive
- Place-based learning or place to learn







Reflective questions for presentation of the intermission work

Often, we are touching on one or more of the 6 C's in our teaching resources (varies with depth and positive or negative development of the 6 C's)

- How do you think your teaching resource, developed as part of the intermission work, lead to development of the 6 C's? Do you think you developed other C's than originally planned for?
- What parts of the teaching resource led to development of your chosen C's and why. Elaborate.
- Did you experience the student achieved the teaching goals as you worked with the 6 C's.

When discussing and considering the teaching resource the concept below can be used.

Was the teaching resource:

- Interdisciplinary or multidisciplinary
- Inductive or deductive
- Place-based learning or place to learn








Presentation of the intermission work

Presentation

- 10 minutes for each group (intermission work)
- The presentation should involve:
 - 1. A short presentation of the learning resource/approach (what C's did you focus on) and practical implementation with focus on similar and different experiences.
 - 2. Thoughts on the reflective questions.
 - 3. In addition, reflect on how your work on the intermission work can bring new knowledge and experiences on how to develop the 6 C's.

Emphasise on point 3 in the presentation.







21ST CENTURY SKILLS FOR 21ST CENTURY AWESOMENESS. TEAM 1

INTERMISSION WORK

VEJLE, 30.09.2019

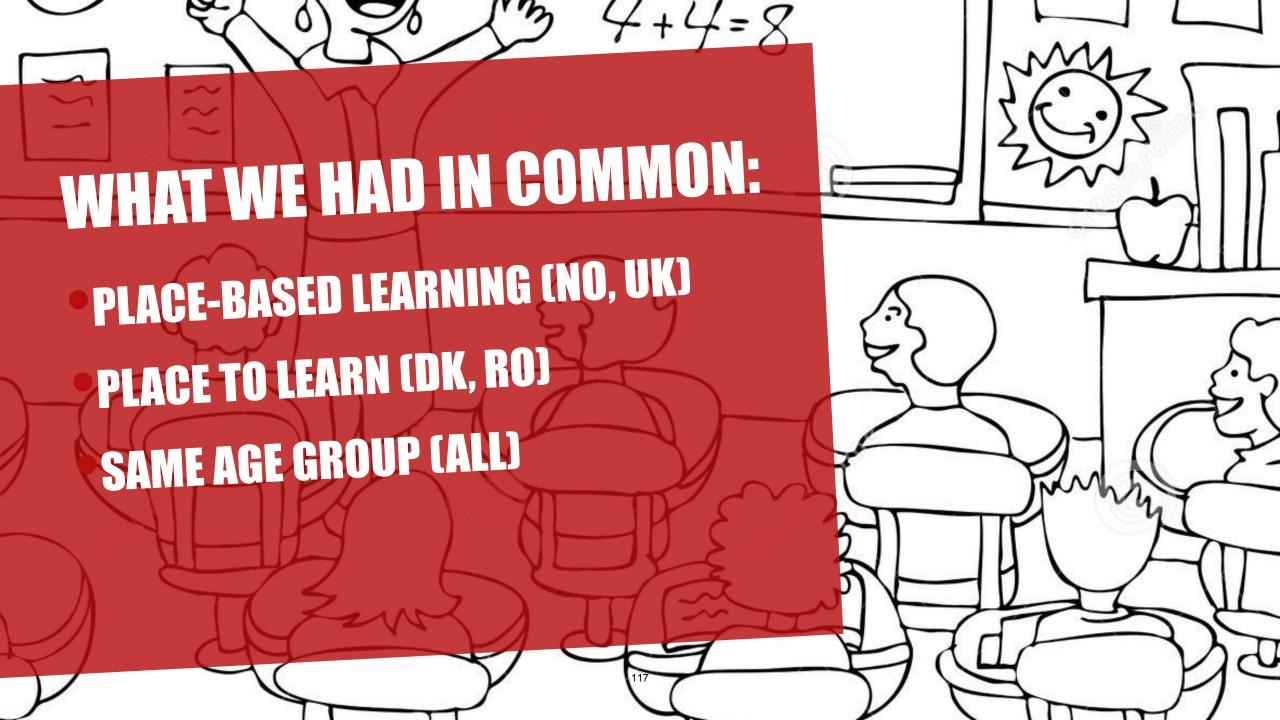




COMMON SKILLS:

- CREATIVITY
- **CRITICAL THINKING**
- COLLABORATION
- CHARACTER





COMMON METHODS:

- STUDENT RESEARCH (NO, DK, RO)
- MULTI-DISCIPLINARY (NO, DK, RO)
- INTER-DISCIPLINARY (NO, UK)
- GROUP WORL (ALL)



VARIA:



CITIZENSHIP (UK, RO)



COMMUNICATION (DK, RO)



INDUCTIVE (NO, DK, RO) — DEDUCTIVE (UK)


THEMES WE USED:

- **CONSPIRACY THEORIES (NO)**
- ADVERTISING (NO)
- MAKING DRUGS TO FIGHT DISEASE (UK)
- REBRANDING (DK)
- ADVERTISING PHILOSOPHY AND ARTS (RO)



WHAT WE HAVE LEARNT:

- WE SHOULD NOT BE AFRAID OF LETTING STUDENTS EXPLORE
- WE SHOULD GIVE STUDENTS LESS GUIDANCE THAN WE ARE USED TO
- THE 6CS SKILLS DEVELOPMENT SHOULD FIT THE NORMAL PROCESS OF LEARNING FOR THE STUDENTS
- WE SHOULD ALLOW STUDENTS TO MAKE MISTAKES AND IMPROVE THEIR PROCESS IN LEARNING
- WE DID NOT DECIDE TO FOCUS ON CHARACTER, NEVERTHELESS WE REALIZED IT WAS A COMPETENCY THAT ALL OUR STUDENTS DEVELOPED



MOVING FORWARD:

- NO: NEXT PROJECT WILL BE FOCUSED ON CHARACTER, USING THE SAME FRAMEWORK
- DK: STUDENTS ARE USING THE SAME FRAMEWORK FOR ANOTHER PROJECT
- RO: WE WILL USE THIS TYPE OF COMPLEX ACTIVITY FOR OTHER SUBJECTS
- UK: WE WILL USE THE SAME FORMAT FOR OTHER LESSONS





TEACHING MATERIAL COURSE 2 DAY 2

- Lecture slides day 2
- Presentation business school cooperation





Course 2 — Day 2

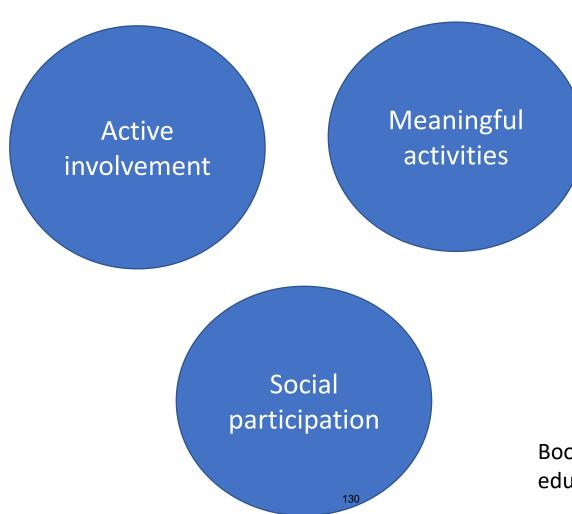
Learning







Three principles of designing learning environments



Vosniadou, 2001

Booklet by UNESCO, International bureau of education, "How Children Learn".





Dewey: real life experiences and continuity

- The world is "integral and total" for the student, but curriculum divide topics from the rest

Two principles when choosing curriculum topics:

- 1. The curriculum topics should be related to practical tasks in school and in the real life outside school.
- 2. Continuity in the teaching: The ideal is that every learning experience should serve for better understanding of later academic topics, and the academic topics should serve for better practical learning later on.

Leading to →

Phase 1.: prework

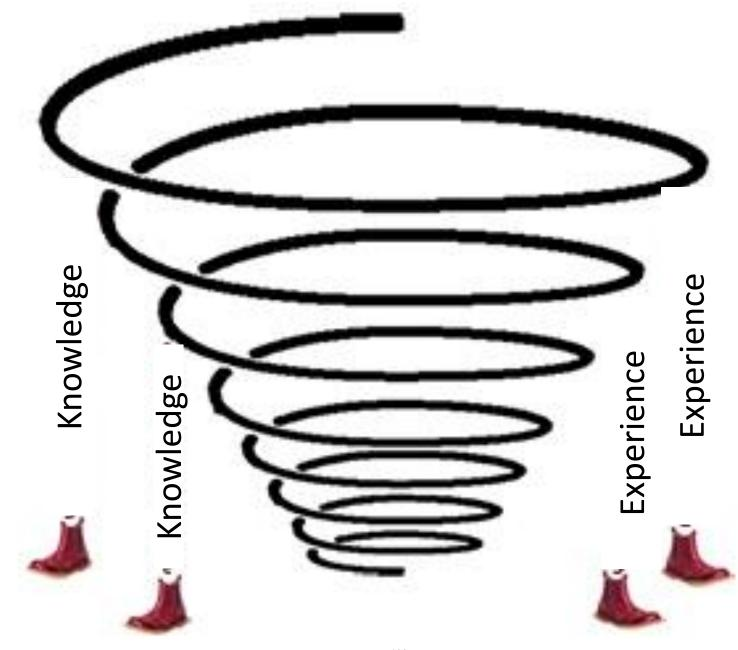
Phase 2.: practical task, multidisciplinary task and experience from other settings than the classroom

Phase 4.: reflection

(Dewey, 1966, Dewey and Dewey, 1915)










Working with academic subjects as a whole or divided into pieces (step by step)?


John Dewey



Picture: wikipedia.org

Two different views of what's best for the pupils

Johann Heinrich Pestalozzi



Picture: wikipedia.org







6. Group work assignment

-working with academic subject as a whole or divided into pieces?

Work in groups

Discuss this questions:

- What is preferable, "whole or divided", in developing the 6 Cs?
- What is feasible at your school?







Learning in an inductive or a deductive way?

Inductive learning:

Student-centred: experience lead to understanding and conclusions

Deductive learning:

Teacher-centred- instructions are theory-based.

• An example from secondary language teaching (Schaffer, 1989): Inductive: The students have to recognize and find the structure and patterns in the

grammar themselves

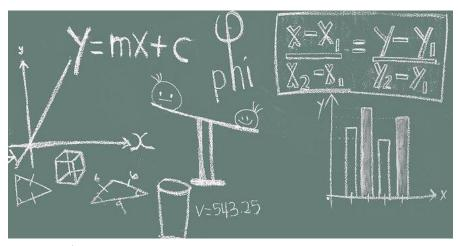
Deductive: The students get an explanation of the structure and patterns in the grammar in the beginning

- We are often somewhere between inductive and deductive teaching.
 - <u>Guided inductive teaching</u> is an example of a method somewhere in the middle (see e.g. Vogel, Herron, Cole and York, 2011). This involves inductive learning for students, given boundaries and framework beforehand.





"Teacher feeding knowledge to the student"/deductive and explorative learning/inductive



Picture: Pixabay.com

It is not just what you do and where you choose to go, but how you behave and what kind of questions you ask (Askew, 2000).



Picture: Pixabay.com







7. Group work assignment

-deductive and inductive learning

Work in groups

Discuss this questions:

• In what way can a inductive versus a deductive learning strategy contribute to develop the 6 Cs?





Learning subjects in a concrete or abstract way?

Concrete learning tasks	Abstract learning tasks
Immediate learning results	Easier to transfer knowledge to new situations
Easier to remember and to understand	
Easier to use informal strategies	
Interesting and motivating	

Belenky and Schalk, 2014.

There are benefits with both concrete and abstract learning tasks.

- We need to use both.
- One solution is to start with concrete learning and gradually be more abstract.
- That will give concrete experiences and possibilities to generalize. (Based on a reviews by Fyfe, McNeil, Son and Goldstone (2014))







8. Group work assignment

-Concrete and abstract learning

Work in groups

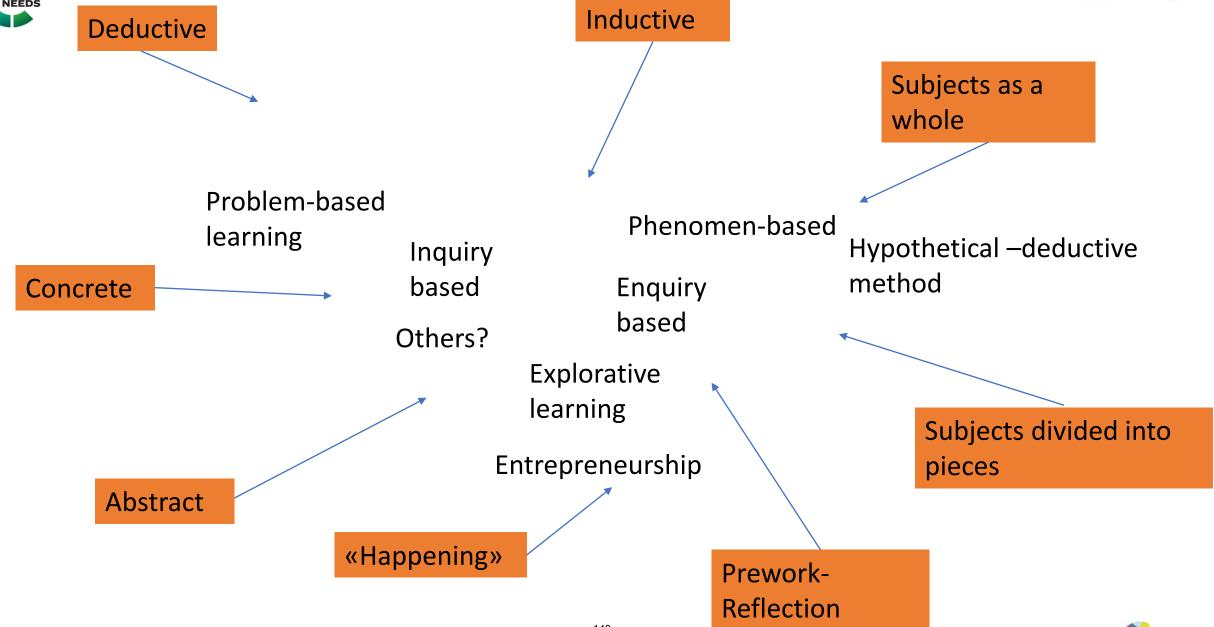
Discuss this question:

• In what way can concrete versus abstract ways of learning contribute to develop the 6 Cs?













9. Group work assignment

-Teaching methods theoretical concepts

Work in

Discuss this question:

• Choose a couple of the teaching methods in the previous slide and relate these teaching methods to the theoretical concepts recently discussed.





Picture: Pixabay.com

Outdoor education/Uteskole/Udeskole

Fieldwork



Picture: Pixabay.com

School camp
Outdoor education centre

Excursion

Forest school



Picture: Pixabay.com



shutterstock.com • 591966566





Placebased teaching or a place to teach?





Picture: Trygve Skavhaug og Tove Anita Fiskum

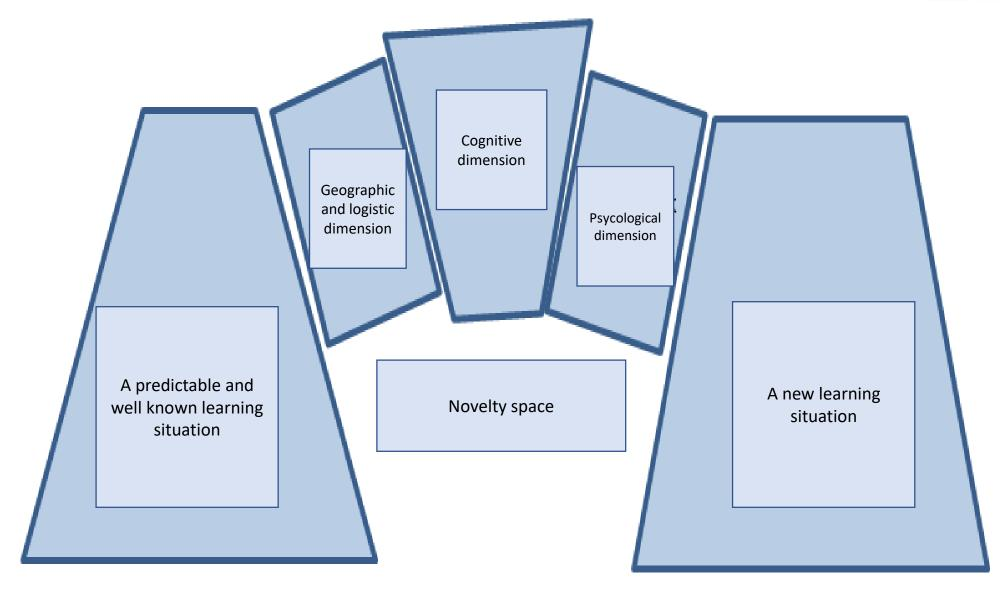


Picture: Haakon Halberg

- Place-based benefits: concrete learning, realistic learning
- «Another place to teach» benefits: other boundaries, other affordances, physical activity, green and natural environment (Beames, Higgins and Nicol, 2011, Beames and Ross, 2010, Fiskum and Jacobsen, 2012, Fiskum, 2015).









Erasmus Plus 21st Century Skills Linking businesses to schools

Tuesday 26th March 2019







Today's session

By the end of this session, you will be able to:

- Identify the value and importance of employer encounters for young people
- Recognise what makes an encounter meaningful
- Identify **principles for effective** employer encounters



So, linking businesses to schools...why is this important?



1. A young person who has **four or more encounters** with an employer is **86% less likely to be unemployed** or not in education or training, and can earn up to 18% more during their career.

Education and Employers Taskforce



2. There is "a gap between education and the preparation people need for their future," as well as "a gap between the skills needed and those people have". Employer encounters help address these gaps in skills and knowledge.

CBI/Pearson Education



3. Social background has a profound effect on progression in learning and work. Expanding employer encounters broadens students' horizons for action and fosters community cohesion.

King's College London



4. Structuring employer encounters within the school curriculum strengthens aspirations and attainment. It supports students to take action to achieve their full potential.

Careers and Enterprise Company



5. New jobs are emerging, many in growing sectors like digital technology. First-hand encounters expand a student's understanding of areas of growth.

Careers and Enterprise Company



6. Jobs are under threat of automation over the next 2 decades. It is vital that students have first-hand contact with employers to help their understanding of the skills needed for their futures.

Bank of England



7. There are significant ongoing weaknesses in the (STEM) talent-base, including under-representation of women and minority groups. Well-planned employer encounters can help **address imbalance**.

Careers and Enterprise Company



UK guidance

The Gatsby Benchmarks - a framework of 8 guidelines that define best careers provision in schools/colleges:





UK Careers Strategy & Statutory Guidance

December 2017

• Careers Strategy: Making the most of everyone's skills and talents

January 2018 (updated in October 2018)

- Careers guidance & access for education and training providers –
 Statutory guidance for government bodies, school leaders & school staff
- Careers guidance guide for further education colleges and sixth
 form colleges
- Destinations data Good practice guide





Careers strategy: making the most of everyone's skills and talents

December 2017



Linking businesses to schools

What does good look like?

- Every student should have multiple opportunities
 to learn from employers about work, employment
 and the skills that are valued in the workplace
- Students should participate in at least one meaningful encounter with an employer every year from the age of 11
- Work with your local authority to make sure you are aligning to the strategic economic plan of the region

Gatsby Benchmark Toolkit guidance

What do we mean by a 'meaningful' encounter?

What it is:

- One in which the student has the opportunity to learn about what work is like or what it takes to be successful in the workplace (Gatsby Benchmarks, DfE)
- Links to other benchmarks e.g. #2 & #4

What it isn't:

- · A poorly planned, brief employer visit
- · A one-off activity taking place in isolation







UK guidance

The Gatsby Benchmarks - a framework of 8 guidelines that define best careers provision in schools/colleges.



What do we mean by a 'meaningful' encounter?

What it is:

- One in which the student has the opportunity to learn about what work is like or what it takes to be successful in the workplace (Gatsby Benchmarks, DfE)
- Links to other benchmarks e.g. #2 & #4

What it isn't:

- · A poorly planned, brief employer visit
- · A one-off activity taking place in isolation







Principles of effective encounters

- 1. Clearly identified outcomes
- 2. Focus on learning
- 3. Delivered as part of a broader programme
- 4. A regular feature
- 5. Varied
- Experiential
- 7. Designed and co-delivered with teaching staff
- 8. Students prepared
- 9. Differentiated and personalised
- 10. Feedback and assessment





Types of employer encounters

- Enterprise days
- Careers carousels ('speed networking')
- Careers fairs
- Careers talks
- Employer involvement in the curriculum
- Employer mentoring
- Transition skills workshops
- Interviewing a working family member or friend as homework



Types of employer encounters







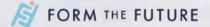








With this in mind, let's hear from our employers and schools...



Name: Stephen Blackmore

Job Title: Fuel & Driver Safety Management

Company: Turners (Soham) Ltd

How we currently work with schools/colleges:

- A total work experience
- Long term support linked to curriculum Business studies GCSE
- Long term support Foundation groups
- Mock interviews / CV workshops / Enterprise days / Mentoring All via 'Form the Future' partnership

Name: Simon Humphrey

Job Title: Senior Sustainability Manager

Company: Arm Limited

- Arm Schools Programme
- Work Experience
- Career Ready
- Cambridge Launchpad
- Engineering Development Trust and Industrial Cadets
- Micro:Bit



Name: Michael Evans

Job Title: Chief Executive Officer

Company: Cambridge Carbon Capture Ltd

- Work experience
- Enterprise Days
- Careers carousels




Name: Heidi Mulvey

Job Title: Head of Community Engagement

Company: Cambridge University Press (CUP)

- World Book Day
- Work experience
- Onsite interview practice, CV workshops, Enterprise Days, careers carousels
- Reading practice











Name: Stephen Riches

Job Title: Director

Company: Tribus-D Ltd

[Micro-SME developing solutions for miniaturising electronics in automotive and aerospace applications]

- Enterprise Days, What's my Line and Careers
 Carousel with Form the Future
- Enterprise Advisor for St Bede's School, Cambridge





Name: Veronique Ivory-Johnson

Job Title: Teacher of English

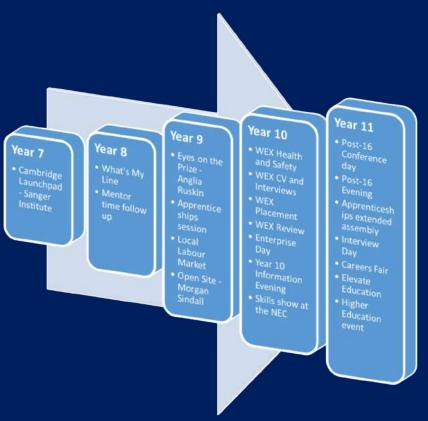
School: Sawston Village College (SVC)

How SVC currently work with employers:

- Sustained relationships with local employers e.g. Morgan Sindall, The Welding Institute
- Strong relationship with Form the Future for organising key events and forming relationships with employers
- High Quality Work Experience sits at the centre of sustained work related experiences for all pupils (we work with TEP – The Employability Partnership)
- Strong relationships with Post-16 and Higher Education providers

How SVC currently work with employers:

- All pupils follow our Careers Education, Information, Advice and Guidance (CEIAG) programme.
- Taught in dedicated CEIAG lessons, PSHE days, through assemblies, mentor periods and collapsed mornings.
- Employer engagement is a central part of the CEIAG programme throughout pupils' time at the college.
 There is an opportunity in all years for pupils to engage with employers, from Cambridge Launchpad in Year 7 to the multiple employer engagements in Year 11, such as the Careers Fair or Interview Day.
- In 2018-19 so far over 100 employers have been involved in these events.



Name: Graham Oxborrow

Job Title: Director of Curriculum (Careers Leader)

School: Saffron Walden County High School (SWCHS)


How SWCHS currently works with employers

- Bi-annual Careers Fair & Apprenticeship Information Evenings
- Subject-based employer inputs e.g. Mott MacDonald & Stansted Airport 'Aerozone'
- STEM inputs to address gender bias in GCSE options
- Year 10 'World of Work'
- Lunch-time drop-ins
- Advertising local training & apprenticeship opportunities to students/parents
- Year 12 Mock Interviews by local Rotary Club
- Form the Future events: 'What's My Line,' Enterprise Days, Mock Interviews
- Spreadsheet records encounters as students move through school

How SWCHS currently works with employers:









2,500 people (students and parents) attended 2018 Careers Fair with over 80 employers/education providers present



Group exercise

In groups, discuss:

- What does your school currently do?
- What challenges do you face in involving employers in school activity?
- How could employers best contribute to embedding 21st Century Skills into the curriculum at your schools?



Panel Q&A

Take this unique opportunity to ask questions which will help inform employer engagement in your schools/colleges.

Panellists:

- Stephen Blackmore, Fuel & Driver Safety Management, Turners (Soham) Ltd
- Michael Evans, Chief Executive Officer, Cambridge Carbon Capture Ltd
- ☐ Simon Humphrey, Senior Sustainability Manager, Arm Limited
- ☐ Heidi Mulvey, Head of Community Engagement, Cambridge University Press
- ☐ Stephen Riches, Director, Tribus-D Ltd



Linking businesses to schools

In summary

- Employer engagement in schools/colleges is critical to young people acquiring the necessary skills for the future
- Schools, colleges and employers need to work together to provide first-hand encounters with employers as part of careers provision for 11-18 years olds
- This Erasmus Plus programme provides the opportunity to learn and build upon your approach from peers – use the network!

Today's session

By the end of this session, you show now be able to:

- Identify the value and importance of employer encounters for young people
- Recognise what makes an encounter meaningful
- Identify **principles for effective** employer encounters

Thank you.

- ™ info@formthefuture.org.uk
- * www.formthefuture.org.uk
- @form_future
- in Form the Future CIC





TEACHING MATERIAL COURSE 2 DAY 3

- Lecture slides day 3
- Intermission work 2





Course 2 — Day 3

Deep learning







Developing transferable knowledge and skills in the 21st century

Two views of 21st century skills:

1. Skills as general skills

- applied to a range of different tasks in various academic, civic, workplace, or family contexts.
- 2. Skills as dimensions of expertise specific to- and intertwined with- knowledge within a particular domain of content and performance
 - skills and knowledge are intertwined therefore use the concept competencies rather than skills.

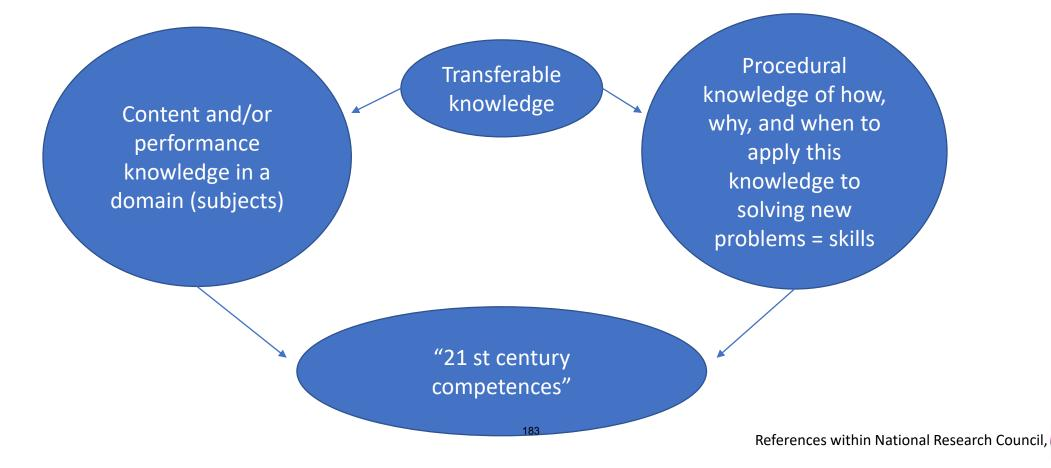
References within National Research Council (2012).







- "Deeper learning": The process through which an individual becomes capable of taking what was learned in one situation and applying it to new situations → transfer
- Product of deeper learning: transferable knowledge

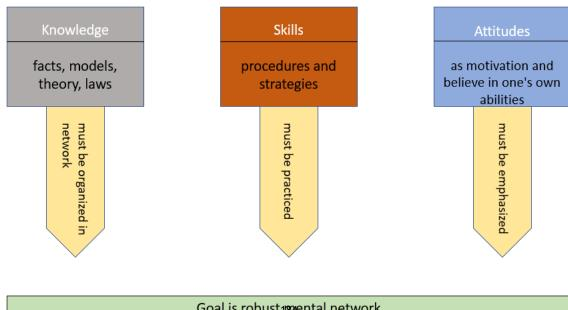






Modell for deeper learning

- Deeper learning is a process that means to organize knowledge in hierarchical structures around central ideas in subjects that emphasizes on general patterns, general principles and models
- Too be able to learn we need to experience meaning, control/mastery, and avoid mental over load.
- Example on how to model deeper learning as a process divided into knowledge, skills and attitudes





Knowledge, cognitive and affective dimension

The Knowledge Dimension	The Cognitiv	e Process Dime	nsion (The	Verb)		
(The Noun)	1: Remember	2: Understand	3: Apply	4: Analyse	5: Evaluate	6: Create
A: Factual Knowledge	1	—				
B: Conceptual Knowledge			+			
C: Procedural Knowledge			-			
D: Metacognitive					1	

(Krathwohl, 2002; Krathwohl, Bloom, & Masia, 1964)

Affective Dimension

1.0 «Reception»

- 1.1 Awareness
- 1.2 Willingness to «reception»
- 1.3 Directed Attention

2.0 Responding

- 2.1 Compliance in responding
- 2.2 Willingness in responding
- 2.3 Satisfaction in responding

3.0 Valuation

- 3.1 Accepting of a value
- 3.2 Preference for a value
- 3.3 Convinced by a value

4.0 Organization

- 4.1 Form a notion of a value
- 4.2 Organizing a value system

5.0 Be characterized by a value or value system

- 5.1 Generalization
- 5.2 Characterization

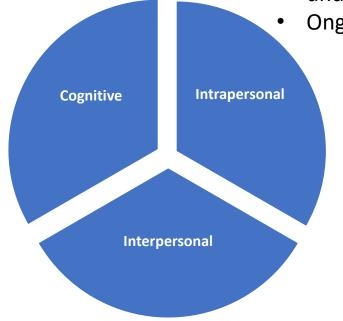






Deep learning as development of competences

- Takes time: a process not a product, both within each student and through social interaction
- Some characteristics on teaching giving DL.
 - Based on rich and relevant themes
 - Clear learning goals (especially in informal learning environments)
 - Students have many, and different opportunities of expressing their understanding
 - Ongoing assessments on what they are expressing





Subject specific knowledge and procedures







3. Group work assignment

The Knowledge Dimension	The Cognitive Process Dimension (The Verb)					
(The Noun)	1: Remember	2: Understand	3: Apply	4: Analyse	5: Evaluate	6: Create
A: Factual Knowledge						
B: Conceptual Knowledge						
C: Procedural Knowledge						
D: Metacognitive Knowledge						

The 6 C's

- Critical thinking
- Collaboration
- Communication
- Creativity
- Citizenship
- Character

Kratwohl's 2002

- Work in groups.
- Look at the table above and discuss where the 6 C's can be applied, both in general and in relation to a chosen task/your teaching resource from the intermission work.









Intermission work 2

Between course 2 and 3







21st century skills



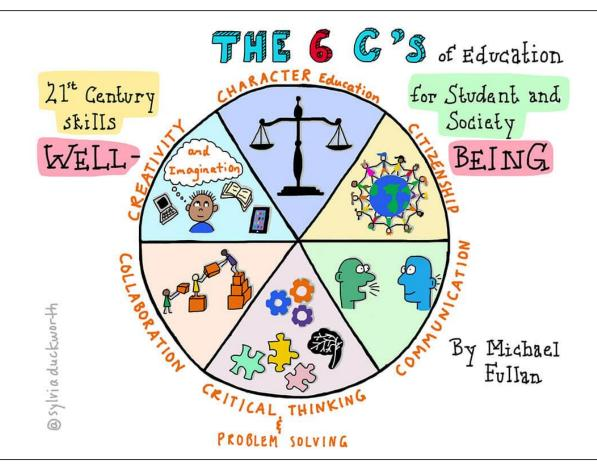
189

Appollo Institute 2020	OECD 2015	OECD 2020	NPDL/Fullan
1. Dissemination of meaning	1. Complex problem solving	1. Complex problem solving	1. Character
2. Social intelligence	2. Coordinating with others	2. Critical thinking	2. Citizenship
3. New and adaptive thinking	3. Leadership	3. Creativity	3. Communiation
4. Cross cultural compentence	4. Critical thinking	4. Leadership	4. Cooperation
5. Digital skills	5. Negotations	5. Coordinating with others	5. Critical thinking
6. Modern understanding of media	6. Quality control	6. Emotional intellingence	6. Creativity
7. Interdisciplinary	7. Service oriented	7. Judgement and decsision making	
8. Adaptive thinking	8. Judgement and decision making	8. Service oritented	
9. Management of cognitive load	9. Active leastening	9. Negotation	
10. Virtual collaboration	10. Creativity	10. Cognitive flexibility	





Our choice



UNGT ENTRE PRENØR









Intermission work

- Every group will have one given C
- Choose one of your finished lessons with your students and do it again – this time focus on your C
- Reflect on what happened:
 - How do you think your teaching resource, developed as part of the intermission work, lead to development of your C?
 - What parts of the teaching resource lead to development of your chosen C's and why?
 - Did you experience that the student achieved the teaching goals as you worked with the
 C?
 - Were your students capable of taking what they learned in one situation and applying it to new situations (deep learning)?





Intermission work

- A special challenge to reflect more upon the 6C`s:
 - Have you experienced some teaching methods/ways of working at school which contribute in a positive way to develop one or more of the 6C`s?
 - Are there something you think we need to be aware of? Something that might decrease the development or lead to negative aspects of the skills?
- Make it international with the others in your group
- Is it possible to use some businesses?





TEACHING MATERIAL COURSE 3 DAY 1

Lecture slides day 1





Course 3 — Day 1

Intermission work and reflections







Phase 1: share experiences within each group

Discuss and present to each other within each group (C):

1. How did you implement the C in teaching and practical exercises?

2. In your teaching, have you gained any new knowledge in implementing 21st. century skills? If so, what?







Phase 2: discussion in groups of implementation of the C.

As a group working with a common C:

Discuss as a group questions in phase 1 and additional questions given under phase 2 and make a presentation that summarizes this discussion. This presentation are to be presented in plenum.

Objective: increase the understanding of implementing this C in teaching and towards teaching of 21st. century skills.







Phase 2: discussion in groups of implementation of the C.

Question to discuss:

- 1. As a group working with a C:
- Can you outline a common teaching approach?
- Can you find any common aspects across subjects and grades?
- How can this contribute to a higher understanding of implementing this C in teaching and learning?
- 2. Should implementation of the C be a <u>method</u> (teaching), or a <u>theme and</u> <u>goal</u> of teaching and learning, <u>or both</u>? (Explicit or implicit for the students.)
- Discuss and give arguments for or against these different approaches?
- 3. How can working with this C influence the understanding of teaching other Cs?







Phase 2: discussion in groups of implementing the C.

Create a presentation that summarizes the discussion in the group. The presentation should be 5 minutes. In addition, the group should present a problems/question/issue to be discussed in plenary.







Phase 3: understanding of 21st. century skills

Presentations of the groups (Cs) and plenary discussions







Summary of the C's.

- 1. Individually based on your subject and grades you teach:
- Rank the six C's from most important to least important
- Rank the six C's from easiest to hardest to implement in teaching and learning

You are given cards with the 6 C's in the groups.

- 2. In groups discuss a common ranking of the C's:
- Rank the six C's from most important to least important
- Rank the six C's from easiest to hardest to implement in teaching and learning
- 3. Summary discussion on plenum.







TEACHING MATERIAL COURSE 3 DAY 2

Dialogue cards



Skills cards for group work

Each group gets two sets of dialogue cards with the 6 Cs.

- Rank the 6C from most important to least important
- Rank the 6C from easiest to implement in teaching to most difficult to implement.

Creativity	Collaboration
Critical thinking	Communication
Citizenship	Character





Creativity	Collaboration
Critical thinking	Communication
Citizenship	Character





TEACHING MATERIAL COURSE 3 DAY 3

- Dialogue assignment with socio-scientific issues





Dialogue assignment with socio-scientific issues

Divide the participants into groups of 5-6 people. Tell the story below.

The king loves the queen. She, on the other hand, has a lover - and this the king has discovered this. He tells her that he knows what's going on, but that he is willing to forget this if she never sees her lover again.

Soon after, the king is going on a travel. He tells the queen that she must not meet her lover, the punishment for it will be death.

But when the king has left, the lover calls and says that he has to see the queen this evening.

The queen goes to a guard she trusts and asks for help. The guard says he will arrange for her to go and return unseen. And the queen goes to her lover.

But the guard is replaced, and the queen is discovered on her return.

When the king finds out what happened, he orders a guard to kill her.

The groups are to discuss the following case:

Rank in order of priority who is most to blame in this story: the king, the queen, the guard or the lover.

It must be mentioned that the first guard has been checked out of the question of guilt. It is the guard who took the life of the queen who is to be ranked.

Who is most and least guilty of king, queen, lover and guard?

Source: https://blogg.forskning.no/nina-kristiansens-blogg/konge-dronning-elsker-vakt/1120594













PART 2: TOOL KIT- CASE STUDIES



INTRODUCTION TO TOOL KIT – CASE STUDIES

The intermission works of the participating teachers have been structured into case studies categorized by the 6 C's:

- Creativity
- Collaboration
- Citizenship
- Character
- Communication
- Critical thinking

Some of the case studies covers more than one C and will thus be categorized under all the relevant C's.

The format of several of the case studies is hard to capture in a pdf-file. The case studies will therefore be presented with a short introduction and a link to the complete case study on the web page.



There is a total of 25 case studies from all the participating countries:

UK, Denmark, Romania and Norway.

The case studies are meant to be an inspiration to teachers all over Europe and world-wide. They will of course need to be adapted to the relevant subject, age group and national context.

We hope you will find some useful tools to explore the teaching of 21st century skills.





CASE STUDIES

The world of advertising

Category: Creativity, Critical thinking

Advertising is a part of the students' syllabus, and they meet it every day in TV and radio. They must know how it works, what kind of tools they use and how advertising influences our choices and our lives.

The task is for a group of students to make and then film their own advert.

https://www.21cskills21cneeds.com/case-studies/intermission-work-the-world-of-advertising

Teaching the conspiracies

Category: Critical thinking

Conspiracy theories are becoming increasingly important to understand today. With information overload and fake news spreading quickly it is important for the students to train their critical thinking.

The task is discussion-based and use both pictures and movies to trigger the discussions.

https://www.21cskills21cneeds.com/case-studies/intermission-work-teaching-the-conspiracies-norway

Plastic waste in the ocean

Category: Citizenship, Creativity, Collaboration

Plastic waste in the ocean is a huge environmental challenge world-wide. To increase the awareness of this issue among young people is therefore important.

The task is to collect waste and make an art exhibition.

https://www.21cskills21cneeds.com/case-studies/uols47i2lxk73r6bmsml12jnjy8ujg

Plastic pollution

Category: Citizenship, Communication, Collaboration

Environmental and climate challenges call for more research on the effects of for example plastic pollution and call for new solutions to our world-wide problems.

The task is for a group of students to do research and make a presentation on a question within the topic plastic pollution.

https://www.21cskills21cneeds.com/case-studies/n97rlll982ys3y9jb2qba8u7r7ggtu





Mindsets

Category: Character, Critical thinking, Citizenship

The aim of this case study is to get students reflect on how they learn, to understand themselves better and how we are influenced by others. Growth and fixed mindsets are key words in this case study.

The task is based on discussions of different issues and a writing session.

https://www.21cskills21cneeds.com/case-studies/auvbmy5tf5newm266e4kf320qlgs8o

Garbage in our community

Category: Citizenship, collaboration, creativity

The case study focuses on garbage in the local community, and how the community deals with it. The thought is to have some knowledge about something that is close to you before expanding your knowledge on a global problem.

https://www.21cskills21cneeds.com/case-studies/9j43qhkcwwssxzxpe179vbfekw9hp7

Fairytale

Category: Creativity

Fairytales often appear in different cultures, but with a slightly different angle or context. Most fairytales takes place in the old days but is still relevant for us today. This case study uses the old fairytales to tell stories of the modern world.

The task is for a group of students to rewrite an old fairytale and present it to the class in a chosen way.

https://www.21cskills21cneeds.com/case-studies/4tpnizw3t354t3msubieryb184oh82

Deep learning of lime

Category: Critical thinking, Citizenship

The aim of this case study is to get the students to reflect on a topic and see different perspectives and solutions. The topic chosen is the mineral lime, as this is an important mineral in the world and to the local society of these students due to a local company.

The task is to study the topic of lime over a period of time and from different angles.

https://www.21cskills21cneeds.com/case-studies/kc34q9l821jba1my2albio3k05j54p





Communicating through music

Category: Communication

Music is full of communication. It is the communication between the musicians, and it is the communication between the musicians and the audience. Music can be used to communicate a message and a feeling.

The task is to play a chosen song with communication between the students being in focus, rather than mastering the instruments.

https://www.21cskills21cneeds.com/case-studies/intermission-work-communicating-through-music-norway

Charlie on a trip

Category: Collaboration

Collaboration is an important skill to master in the 21st century. Collaboration requires practice, even from an early age.

The task of this case study is to use small assignments for students to solve together and to afterwards reflect on how they have to collaborate underway.

https://www.21cskills21cneeds.com/case-studies/8k0wpoj4h39ws6mk0zwo44t7twwny8

Biomass for the future

Category: Citizenship

Citizenship is something we need to focus on in school, particularly when society has become more and more polarized and individualized. A sense of belonging and a feeling of taking responsibility for more than oneself can contribute to the student's self-esteem and accomplishment.

The task involves a visit to a local company and group work on a chosen assignment related to biomass.

https://www.21cskills21cneeds.com/case-studies/yz5bcgq20rowsaxwdsbomi3j04zcbx

Plastic in the ocean 2

Category: Character, Citizenship, Collaboration, Communication, Creativity

Even for countries far away from the ocean, the problem of plastic in the ocean is relevant and important. Through focusing on this topic, the different C's can be trained in different ways.

The task is done through discussions and field trips.

https://www.21cskills21cneeds.com/case-studies/lkauruj9e4wmyl9bm9n92yi3nlfypn





Philosophical timeline

Category: Character

This case study aimes to make a philosophical timeline with students in two different countries and then share information and reflection online in a virtual classroom.

The task of making a philosophical timeline is done through both individual and group work.

https://www.21cskills21cneeds.com/case-studies/7g1mzimnrtko9dau7vndx24vzibkfh

Connectedness

Category: Citizenship, Creativity, Critical thinking

Through the themes of schoolwork, interactive life and the world of the future, the aim is to raise awareness regarding the responsibilities the students have in connection to education, the use of technology and the development of various fields of study.

https://www.21cskills21cneeds.com/case-studies/3znwn51qh18hj3zz5fgd1mo18i5l9w

Advertising philosophy/arts

Category: Citizenship, Creativity, Critical thinking, Communication, Collaboration, Character

This case study involves all the 6 C's in different ways.

The task is to choose between making an advertisement for an airline of Philosophy OR advertisement for an airline of Art. The choice can be anything that requires the student to choose between working on something familiar og unknown.

https://www.21cskills21cneeds.com/case-studies/2xshv0wuv5o9s2qlyloraz8sh942nk

The 6 C's and sport

Category: Citizenship, Creativity, Critical thinking, Communication, Collaboration

This case study links sports to very concrete situations and real-life experiences. The reflection on the activities might succeed to a level where the young people see their individual impact as citizens on social transformation.

https://www.21cskills21cneeds.com/case-studies/3uq5ac32dijg1cxeyyq09qi6rq5dxi





Upcycling

Category: Critical thinking

The case study is inspired by the makerspace idea and FAB lab. The students choose a used item that is causing a problem, locally or globally, and changing it into something useful, that must to contain two functions. One example can be plastic. It is a material that causes problems, but it can at the same time be made into something useful.

https://www.21cskills21cneeds.com/case-studies/f5gf8imb3g6ndcyfy0k1lozf9tt9j7

Statistics in the context of critical thinking

Category: Critical thinking

Statistics can be used both in an informative way and to manipulate. This case study aims to teach the students to read statistics with a critical view, so that they can question the way statistics is used in society.

https://www.21cskills21cneeds.com/case-studies/urbzx2sd0uy36bx5i4x2acdo8v54r7

Plastic in the ocean 3

Category: Citizenship, Creativity, Critical thinking, Communication, Collaboration, Character

This case study captures a highly relevant topic – plastic waste in the ocean. The study involves cooperation with a company, Lego. The case study uses the Design Circle as a didactic framework when working on a specific task.

The task was to create a campaign to raise awareness on plastic waste in the ocean.

https://www.21cskills21cneeds.com/case-studies/9vx9sh5kt12pquns8ciiw6ekloirag

Housing for future generations

Category: Creativity, Communication, Critical Thinking.

The focus of this case study is to get the student to solve a real-life problem with a local company.

The task is to find out how a housing company can attract the future generations looking for a home. The assignment is done in groups and presented to the company involved.

https://www.21cskills21cneeds.com/case-studies/booe4ws7mmc8n8y7j2h2ujv8jaetif





Future classroom

Category: Citizenship, Creativity, Critical thinking, Communication, Collaboration, Character

This case study challenges the students to think of new solutions and new ways of thinking, by working on a specific case.

The task is to create a model of the "future classroom". This is done in groups followed by a presentation. The presentation can be done in a different language, thus giving the opportunity to do class twinning on the assignment.

https://www.21cskills21cneeds.com/case-studies/ifichbz2pg80wgs85bcuo5244xv8m4

Drinking water

Category: Critical thinking

Clean drinking water is a scarcity in the world today and raising the awareness of the importance of drinking water among young people is essential. This case study has two parts where one is a discussion-based part while the other part has a research approach.

https://www.21cskills21cneeds.com/case-studies/idzz9gitcne45hf363zzcizlrlb9ca

Character building

Category: Character

This case study experiments with peer to peer grading to build character. The students are given an assignment, but instead of the teacher grading the assignment they have to grade each other's work. This is done in different ways and aims to change the focus of the students from grades to feedback.

https://www.21cskills21cneeds.com/case-studies/0ghxi7u68zwedpesyqa4flbwzhflq3

Potable Water: What Is It and Why Is It Important?

Category: Citizenship, Collaboration

In this case study the students are introduced to the concept of sustainability in water purification and taught an awareness of finite resources and how precious safe drinking water is.

The task is to find examples from around the world of their struggles to obtain safe and clean drinking water and use them as basis for group discussions and later to do a practical experiment of purifying water.

https://www.21cskills21cneeds.com/case-studies/potable-water



Chemistry Study Pack

Category: Character

This case study has the bases in the challenges of students leaving school deficient in character-based skills such as independence, resilience and self-reflection, and at the same time teachers being overloaded in marking assignments.

The task is to make the students grade their own work.

https://www.21cskills21cneeds.com/case-studies/chemistry-study-pack

MORE INFORMATION

For more resources and information on 21st century skills in general and the project 21st Century Skills for 21st Century needs in particular, please visit the website:

https://www.21cskills21cneeds.com/

and Facebook:

https://www.facebook.com/21st-Century-Skills-for-21st-Century-Needs-2201848770138976

